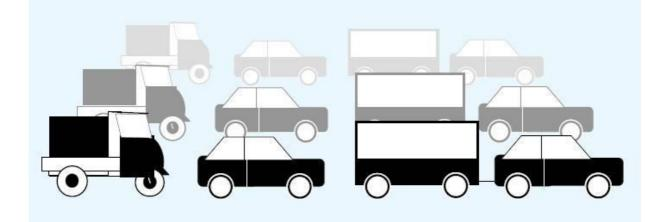
Cars

Categories:

B1, B, BE, B-Automatic



2562	Before making a U - turn in the		Select a higher gear than normal
CARS1.2	road you should always:		Signal so that other drivers can slow down
		✓	Look over your shoulder for final confirmation
ALERTNESS			Give another signal as well as using your indicators
MARK 1 ANSWER			
4212	As a driver what do you understand		An area covered by your left hand mirror
CARS1.3	by the term 'Blind Spot'?		An area not covered by your headlights
	•		An area covered by your right hand mirror
ALERTNESS		✓	An area not covered by your mirrors
MARK 1 ANSWER			
4213	What does the abbreviation MSM	✓	Mirror signal manoeuvre
CARS1.7	mean?		Manoeuvre speed mirror
			Mirror speed manoeuvre
ALERTNESS			Manoeuvre signal mirror
MARK 1 ANSWER			<u> </u>
4214	When following a large vehicle you		It helps you to keep out of the wind
CARS1.9	should stay well back because		It helps the large vehicle to stop more easily
	-	✓	It allows the driver to see you in the mirror
ALERTNESS			It allows you to corner more quickly
MARK 1 ANSWER			
4215	In which of these following		On a 50 kph road
CARS1.10	situations should you avoid		In a one-way street
	overtaking?		Just after a bend
ALERTNESS		✓	Approaching a dip in the road
VIARK 1 ANSWER			
4216	You should not use a mobile phone		Because reception is poor when the engine is running
CARS1.12	whilst driving		Unless you are able to drive one handed
	ů .	√	Because it might distract your attention from the road ahead
ALERTNESS			Until you are satisfied that no other traffic is near
MARK 1 ANSWER			
4217	Your vehicle is fitted with a hands-		Could be very good for road safety
CARS1.13	free phone system. Using this	✓	Could distract your attention from the road
	equipment whilst driving		Is recommended by The Highway Code
ALERTNESS			Is quite safe as long as you slow down
MARK 1 ANSWER			
4218	Using a hands-free phone is likely		Reduce your view
CARS1.14	to		Increase your concentration
-			Improve your safety
ALERTNESS		√	Divert your attention
			-

4219 CARCA 45	Using a mobile phone while you	Will affect your vehicle
CARS1.15	are driving	Will reduce your field of vision
ALERTNESS		✓ Could distract your attention from the road
		Is acceptable in a vehicle with power steering
Mark 1 answer		
220	You are driving along a narrow	Quickly sounding the horn as you pass
CARS1.18	country road. When passing a	Quickly leaving plenty of room
	cyclist you should drive	✓ Slowly leaving plenty of room
ALERTNESS		Slowly sounding the horn as you pass
MARK 1 ANSWER		
4221	To answer your mobile phone	Slow down and allow others to overtake
CARS1.19	when driving you should:	✓ Stop in a proper and convenient place
	3 ,	Keep the call time to a minimum
ALERTNESS		Reduce your speed wherever you are
MARK 1 ANSWER		
4222	Why should you be parked before	Because the car electrics will be affected
CARS1.23	using a mobile phone?	✓ So that the control of your vehicle is not affected
	·	So that a proper conversation can be held
ALERTNESS		Because the reception is better when stopped
MARK 1 ANSWER		
4223	You are driving in the dark and are	✓ Slow down or stop
CARS1.24	dazzled by the headlights of an	Pull down the sun visor
ALEDTALECC	oncoming car. You should	Flash your headlights
ALERTNESS		Close your eyes
MARK 1 ANSWER		
4224	You are driving at dusk. Your lights	✓ So that others can see you
CARS1.25	should be switched on	✓ Even when street lights are lit
ALEDTA:500		Only when street lights are lit
ALERTNESS		Only when others have done so
MARK 2 ANSWERS		
4225	To overtake safely which one of	✓ Check the speed and position of following traffic
CARS1.26	the following applies?	Steer round the vehicle sharply
		Get in close behind before moving out
ALERTNESS		Cut back in sharply when you have passed the vehicle
MARK 1 ANSWER		
4226	A pelican crossing that crosses the	Two crossings during darkness
CARS2.1	road in a STRAIGHT line and has a	✓ One complete crossing
	central traffic island MUST be	Two separate crossings
ATTITUDE	treated as:	One crossing in daylight only

4227	When at a pelican crossing the	\checkmark	Give way to pedestrians already on the crossing
CARS2.2	amber light means you MUST	✓	Stop and wait for the red light
ATTITUDE			Give way to pedestrians waiting to cross
ATTITUDE			Stop and wait for the green lights
MARK 2 ANSWERS			
4228	You are approaching a pelican	✓	Not move until the green light appears
CARS2.3	crossing. The amber light is		Encourage pedestrians to cross
	showing. You MUST:		Keep on driving
ATTITUDE		✓	Stop and wait for the red light even if the crossing is clear
MARK 2 ANSWERS			
4229	You are approaching a zebra		Wave at them to cross the road
CARS2.4	crossing. Pedestrians are waiting to	√	Slow down and prepare to stop
	cross. You should:		Use your headlights to indicate they can cross
ATTITUDE		_	Give way to elderly and infirm only
MARK 1 ANSWER			
4230	You have stopped at a pedestrian	√	Wait until they have crossed
CARS2.5	(zebra) crossing to allow		Signal to pedestrians to cross
	pedestrians to cross. You should:		Wait revving your engine
ATTITUDE			Edge your vehicle forward slowly
MARK 1 ANSWER			
4231	You should never wave or urge	✓	There may be another vehicle coming
CARS2.6	people across at a pedestrian		They may not be ready to cross
ATTITUDE	crossing because:		It is safer for you to carry on
ATTITUDE			They may not be looking
MARK 1 ANSWER			
4232 CARS2.7	At a Pedestrian (zebra) crossing you should:		Wave pedestrians to cross if you intend to wait for them to cross
			Park only on the zigzag lines on the left
ATTITUDE		√	Always leave it clear in traffic queues
MARK 1 ANSWER			Rev your engine to encourage pedestrians to cross quickly
4233	Vou stanned for nodestrians	<u> </u>	Re nationt and wait
4233 CARS2.8	You stopped for pedestrians waiting to cross at a zebra crossing.		Be patient and wait Wave them to cross
J. 11.02.0	They did not start to cross. What		Drive on
ATTITUDE	should you do?		Sound your horn
MARK 1 ANSWER			
4234	You may use the 'Two-Second Rule'		When emerging on wet roads
CARS2.9	•	√	To keep a safe gap from the vehicle in front
			Before using the 'Mirror - Signal - manoeuvre' routine
ATTITUDE			Before restarting the engine after it has stalled

4235 CARS2.12 ATTITUDE MARK 1 ANSWER	When following another vehicle whilst driving on the road you should not	Drive with rear fog lights off Reverse into a parking space ✓ Follow vehicle too closely Look through the rear view mirror
4236 CARS2.14 ATTITUDE MARK 2 ANSWERS	Following this vehicle too closely is unwise because:	Your engine will overheat ✓ Your view ahead is reduced Your brakes will overheat ✓ The driver cannot see you in his mirrors
4237 CARS2.17 ATTITUDE WARK 1 ANSWER	You are following a vehicle on a wet and slippery road. You should leave a time gap of at least	Three seconds Two seconds One second ✓ Four seconds
4238 CARS2.19 ATTITUDE MARK 1 ANSWER	You are in a line of traffic. The driver behind you is following very closely. What action should you take?	Move over to a position just left of the centre line of the road Slow down gradually increasing the gap between you and the vehicle in front Signal left and wave the following driver past Ignore the following driver and continue to drive within the speed limit
4239 CARS2.20 ATTITUDE WARK 1 ANSWER	You are driving at the legal speed limit. A vehicle comes up quickly behind flashingits headlights. You should:	Maintain your speed to prevent the vehicle from overtaking Touch the brakes to show your brake lights Accelerate to make a gap behind you ✓ Allow the vehicle to overtake
4240 CARS2.22 ATTITUDE MARK 1 ANSWER	When are you permitted to exceed the maximum speed limit?	When the road is clear ✓ At no time When overtaking Between midnight and 6 am
4241 CARS2.26 ATTITUDE	A heavy lorry is taking a long time to overtake you. What should you do?	Change direction ✓ Slow down Hold your speed Speed up

4242	Which of the following cars will use		Doctor on call
CARS2.30	blue flashing beacons?	√	Police patrol
		√	Ambulance
ATTITUDE			Breakdown recovery
MARK 2 ANSWERS		Motorway maintenance	
4243	When being followed by an	✓	Pull over as soon as safely possible to let it pass
CARS2.31	ambulance showing a flashing blue		Brake harshly and immediately stop in the road
	light you should:		Maintain your speed and course
ATTITUDE			Accelerate fast to get away from it
MARK 1 ANSWER			
4244	A bus has stopped at a bus stop		Slow down and then sound your horn
CARS2.32	ahead of you. Its right-hand	√	Slow down and give way if it is safe to do so
	indicator is flashing. You should		Sound your horn and keep going
ATTITUDE			Flash your headlights and slow down
MARK 1 ANSWER			
4245	You should ONLY flash your		To tell them that you have right of way
CARS2.33	headlights to other roads users:	-	To show that you are about to reverse
		-	To show that you are giving way
ATTITUDE		✓	To let them know that you are there
MARK 1 ANSWER			
4246	Why should you use your horn?	√	To alert others of your presence
CARS2.34			To signal your annoyance
ATTITLIDE			To greet other road users
ATTITUDE MARK 1 ANSWER			To allow you right of way
4247	You are in a one-way street and		Just left of the centre line
CARS2.36	want to turn right. You should		In either lane depending on the traffic
ATTITUDE	place yourself		In the left-hand lane
		√	As close as you safely can to the right hand side of the stree
MARK 1 ANSWER			
4248	You wish to turn right ahead. Why		To allow drivers to pass you on the right
CARS2.37	should you take up the proper		To give a better view into the road that you're joining
ATTITUDE	position in goodtime?	✓	To help other road users know what you intend to do
MITTODE			To allow other drivers to pull out in front of you
MARK 1 ANSWER			

4249 CARS2.41	When should you give signals?	✓	After checking it is safe to do so, before changing course or direction, turning to the left or right, stopping or moving
ATTITUDE			Only when joining a dual carriageway from a slip road so you
			don't have to give way. At all times in order to alert other road users including
MARK 2 ANSWERS		✓	pedestrians of your intended actions.
			In traffic only during the hours of darkness or in bad weather
			To give you priority over other traffic when changing lanes or
			before pulling out.
4250 CARS3.1	Which of these fluids, if allowed to get low, is dangerous?	_/	Radiator coolant level Brake fluid level
CARSS. I	get low, is dailyerous?		Battery water level
SAFETY AND YOUR			Antifreeze level
MARK 1 ANSWER			
IVIARK I ANSVVER			
4251	Which TWO are adversely affected	<u>✓</u>	Steering
CARS3.4	if the tyres are under-inflated?	✓	Braking
SAFETY AND YOUR			Parking
VEHICLE			Changing gear
MARK 2 ANSWERS			
4252	It is important that tyre pressure is		When tyres are hot
CARS3.7	regularly checked. When should		After driving at high speed
	this be done?		After any lengthy journey
SAFETY AND YOUR VEHICLE		✓	When tyres are cold
MARK 1 ANSWER			
4253	It is very important that tyre		Every time the vehicle has an VRT test
CARS3.8	pressures are correct. They should	√	Once a week
	be checked at least:		Once a month
SAFETY AND YOUR VEHICLE			Every time the vehicle is serviced
MARK 1 ANSWER			
4254	Driving with under-inflated (low)		Oil pressure
CARS3.9	tyres can affect:	√	Braking
SAFETY AND YOUR		√	Fuel consumption
VEHICLE			Engine temperatures
MARK 2 ANSWERS			
4255	When MUST you use dipped lights		When parking
CARS3.18	during the day?		Along narrow streets
CVEELA VIID AOTID		✓	In poor visibility
SAFETY AND YOUR VEHICLE			All the time
MARK 1 ANSWER			

4256	How can you as a vehicle driver	✓	By servicing your vehicle properly	
CARS3.23	help the environment?	√	By gentle acceleration	
045577.445			By harsh acceleration	
SAFETY AND YOUR VEHICLE			By driving faster	
		✓	By reducing your speed	
MARK 3 ANSWERS			By using leaded fuel	
4257	Motor vehicles can harm the	✓	Using up natural resources	
CARS3.27	environment resulting in:	✓	Damage to buildings	
			Less use of electric vehicles	
SAFETY AND YOUR VEHICLE			Improved public transport	
			Reduced health risks	
MARK 3 ANSWERS		✓	Air pollution	
4258	To reduce the damage your vehicle		Use busy routes	
CARS3.28	causes to the environment you	√	Plan well ahead	
SAFETY AND YOUR	should:	√	Brake in good time	
VEHICLE		<u>✓</u>	Avoid harsh acceleration	
MARK 3 ANSWERS			Use narrow side streets	
4259	You will help your environment if		Accelerate and brake sharply	
CARS3.29	you:		Drive continually using full choke	
	y		Reduce the tyre pressure	
SAFETY AND YOUR VEHICLE		√	Walk or cycle when you can	
		-	-	
MARK 1 ANSWER				
4260			Empty the boot of unnecessary weight	
CARS3.30	To help the environment you	<u> </u>	Use your vehicle for very short journeys	
0711100100	should NOT:		Walk cycle or use public transport	
SAFETY AND YOUR			Remove your roof rack when unloaded	
VEHICLE			,	
MARK 1 ANSWER				_
4261	Excessive or uneven wear on the		The exhaust system	
4201 CARS3.31	tyres can be caused by faults in:	<u> </u>	The suspension	
J. 11100.01	cy. 55 dan 56 dadsed by launts in.		The accelerator	
SAFETY AND YOUR			The gearbox	
VEHICLE		√	Wheel alignment	
MARK 3 ANSWERS		√	The braking system	
		-		
4262	Which of the following will reduce	✓	Planning well ahead	
CARS3.33	fuel consumption?	✓	Reducing your road speed	
CAFETY AND VOUR			Rapid acceleration	
SAFETY AND YOUR VEHICLE			Short journeys with a cold engine	
			Driving in lower gears	
MARK 2 ANSWERS			Late and harsh braking	

4263	You should NOT sound your horn:		Between 11.30 pm and 7 am in a built-up area
CARS3.38			At any time in a built-up area
SAFETY AND YOUR			Between 10 pm and 6 am in a built-up area
VEHICLE			Between 11.00 pm and 6 am in a built-up area
MARK 1 ANSWER			
4264	In some residential roads you will		80 kph
CARS3.45	find a speed limit of:		60 kph
SAFETY AND YOUR		✓	35 kph
VEHICLE			50 kph
MARK 1 ANSWER			
4265	Road humps, chicanes and		At toll-bridge approaches only
CARS3.46	narrowing are:		Used to increase traffic speed
			Always at major road works
SAFETY AND YOUR VEHICLE		✓	Traffic calming measures
MARK 1 ANSWER			
4266	You enter a road where there are	√	Maintain a reduced speed throughout
CARS3.47	road humps. You should:		Drive slowly at school times only
			Always keep to the maximum legal speed
SAFETY AND YOUR VEHICLE			Accelerate quickly between each one
MARK 1 ANSWER			
4267	If you are on a good dry road		96 metres (315 feet)
CARS4.5	surface and your vehicle has good		53 metres (174 feet)
CAFETY NAADOING	brakes and tyres. What is the		36 metres (118 feet)
SAFETY MARGINS	overall stopping distance at 48	✓	23 metres (75 feet)
MARK 1 ANSWER	kph?		
4268	Braking hard at a high speed on a		Corner safely
CARS4.6	sharp bend can make your vehicle:	✓	Unstable
SAFETY MARGINS			Stall Mara stable
			More stable
MARK 1 ANSWER			
4269	When driving in fog which of the		Use side lights only
CARS4.7	following measures are correct?	√	Use dipped headlights
SAFETY MARGINS			Keep close to the car in front
			Slow down Use headlights on full beam
MARK 3 ANSWERS			Allow more time for your journey
			Allow more time for your journey

4270 CARS4.10 SAFETY MARGINS MARK 1 ANSWER	The 'two-second rule' allows you to:	(Keep a safe distance from the car in front Check your mirrors Check your blind spot Keep the correct distance from the kerb
4271 CARS4.11 SAFETY MARGINS MARK 1 ANSWER	Your overall stopping distance will be longer when driving:		In the rain In strong winds At night In fog
4272 CARS4.14 SAFETY MARGINS MARK 1 ANSWER	You are driving in heavy rain. Your steering suddenly becomes very light. You should:	- /	Brake firmly to reduce speed Apply gentle acceleration Steer towards the side of the road Ease off the accelerator
4273 CARS4.16 SAFETY MARGINS MARK 1 ANSWER	The MAIN cause of skidding is:	√ 7	The road The driver The vehicle The weather
4274 CARS4.20 SAFETY MARGINS MARK 1 ANSWER	If you are at a junction with limited visibility you should:	(Be ready to move off quickly Creep forward looking to the left Creep forward looking to the right Creep forward looking both ways
4275 CARS4.21 SAFETY MARGINS MARK 2 ANSWERS	In very hot weather the road surface can get soft. Which TWO of the following will be affected most?	√ 7	The windscreen The steering The suspension The braking
4276 CARS4.22 SAFETY MARGINS MARK 1 ANSWER	Your indicators may be difficult to see in bright sunlight. What should you do?	√ (Turn as quickly as you can Give an arm signal as well as using your indicator Touch the brake several times to show the stop lamp(s) Use the indicator earlier

4277	How can you use the engine of		By selecting neutral gear
CARS4.25	your vehicle as a brake?		By changing to a higher gear
SAFETY MARGINS			By selecting reverse gear
		✓	By changing to a lower gear
MARK 1 ANSWER			
1278	You are driving in a built-up		top and check both pavements
CARS4.27	residential area. You are		Wait for any pedestrians to cross
CAFETY MADOING	approaching road humps. You	✓	Slow your vehicle right down
SAFETY MARGINS	should:		Move across to the left-hand side of the road
MARK 1 ANSWER			
1279	When approaching a right-hand		To be positioned safely if the vehicle skids
CARS4.28	bend you should keep well to the		To let faster traffic from behind overtake
	left. Why is this?		To overcome the effect of the road's slope
SAFETY MARGINS		✓	To improve your view of the road
MARK 1 ANSWER			
4280	You are approaching a right-hand		Keep well to the right to make the bend less sharp
CARS4.29	bend. You should:	✓	Keep well to the left for a better view around the bend
CAFETY MADOING			Keep well to the right to avoid anything in the gutter
SAFETY MARGINS			Keep well to the left as it makes the bend faster
Mark 1 answer			
4281	You should not overtake when:		Driving up a long hill
CARS4.30			In a one-way street
SAFETY MARGINS		<u>√</u>	The view ahead is blocked
		√	Approaching a junction
MARK 3 ANSWERS			Intending to turn left shortly afterwards
4282	A driver can only read a number	✓	All the time when driving
CARS5.3	plate at the required distance with		Only in poor visibility
HAZARD	glasses on. The glasses should be		Only when reversing
WARENESS	worn:		Only when driving long distances
MARK 1 ANSWER			
4283	You are about to drive home. You		Drive home at night
CARS5.4	cannot find the glasses you need to		Borrow a friend's glasses and drive home
HAZARD	wear when driving. You should:		Drive home slowly keeping to quite roads
AWARENESS			Find a way of getting home without driving
MARK 1 ANSWER			

You are the holder of an orange badge	4284 CARS5.5	You MUST wear glasses or contact lenses when driving on public roads if:	There is an eyesight problem in your family You cannot read a vehicle number plate from a distance of 36 meters (120 feet) without them
Vou cannot read a vehicle number plate from distance of 20: meters (67 feet) without them Vou cannot read a vehicle number plate from distance of 20: meters (67 feet) without them Vou cannot read a vehicle number plate from distance of 20: meters (67 feet) without them Vou cannot read a vehicle number plate from distance of 20: meters (67 feet) without them Vou cannot read a vehicle number plate from distance of 20: meters (67 feet) without them Vous cannot read a vehicle number plate from distance of 20: meters (67 feet) without them Vous cannot read a vehicle number plate from distance of 20: meters (67 feet) without them Vous cannot read a vehicle number plate from distance of 20: meters (67 feet) without them Vous cannot read a vehicle number plate from distance of 20: meters (67 feet) without them Vous cannot read a vehicle number plate from distance of 20: meters (67 feet) without them Vous cannot read a vehicle number plate from distance of 20: meters (67 feet) without them Vous cannot read a vehicle number plate from distance of 20: meters (67 feet) without them Vous cannot read a vehicle number plate from distance of 20: meters (67 feet) without them Vous cannot read a vehicle number of call and Vous cannot read a vehicle number of call and Vous cannot read a vehicle number of call and Vous cannot read a vehicle number of call and Vous cannot read a vehicle number of call and Vous cannot read a vehicle number of call and Vous cannot read a vehicle number of call and Vous cannot read a vehicle number of speed Careas a verified to speed Vous a false sense of confidence Color blindness Faster reactions Vous a false sense of confidence Color blindness Faster reactions Vous a false sense of confidence Color blindness Faster reactions Vous a false sense of confidence Color blindness Faster reactions Vous a false sense of confidence Color blindness Faster reactions Vous a false sense of confidence Color blindness Faster reactions Vous a false sense of confidence Color	HAZARD		
A285 AND WEST AND WES	AWARENESS		
ACARS ANSWERS ACARS	MARK 1 ANSWER		meters (67 feet) without them
ACARS ANSWERS ACARS	4285	Which THREE result from drinking	✓ Less control
Faster reactions	CARS5.6	•	✓ Poor judgment of speed
A false sense of confidence Colour blindness Faster reactions Increase concentration Reduce co-ordination A false sense of confidence Colour blindness Faster reactions Increase concentration Reduce co-ordination A false sense of confidence Improve your awareness of danger Increase the speed of your reactions Worsen your judgment of speed Slow down your reactions to hazards A false sense of confidence Improve your awareness of danger Increase the speed of your reactions Worsen your judgment of speed Slow down your reactions to hazards A false sense of confidence Improve your awareness of danger Increase he speed of your reactions Worsen your judgment of speed Slow down your reactions to hazards A false sense of confidence Colour blindness Faster reactions Faster reactions Faster reactions Faster reactions Increase concentration We false sense of confidence A false sense of confidence Colour blindness Faster reactions Fas			Greater awareness of danger
A false sense of confidence A false sense of	HAZARD AWARENESS		Faster reactions
## AVABLE Which THREE of these are likely effects of drinking alcohol on driving? ## AVABLE Which THREE of these are likely effects of drinking alcohol on driving? ## AVABLE Colour blindeness ## Faster reactions ## Increase concentration ## Reduce co-ordination ## Cive a false sense of confidence ## Improve your awareness of danger ## Increase the speed of your reactions ## Worsen your judgment of speed ## Slow down your reactions to hazards ## AVABLE ## AVABLE What is your best course of action? ## What else can seriously affect your concentration when driving other than alcoholic drinks? ## What else can seriously affect your concentration when driving other than alcoholic drinks? ## AVABLE ## AVABLE What else can seriously affect your concentration when driving other than alcoholic drinks? ## AVABLE ##	AVVARLINESS		✓ A false sense of confidence
CARSS.7 effects of drinking alcohol on driving? HAZARD AWARENESS HAZARD AWARENESS AWARK 3 ANSWERS Drinking any amount of alcohol is likely to: Drinking any any amount of alcohol is likely to: Drinking any amount of alcohol anger than alcohol of anger than alcohol is drinks ✓ Slow down your reactions ✓ Not drink any alcohol at all ✓ Loud music ✓ Tiredness Contact lenses Tinted windows ✓ Drugs D	MARK 3 ANSWERS		
HAZARD AWARENESS MARK 3 ANSWERS driving? Colour blindness Faster reactions Increase concentration	4286	Which THREE of these are likely	
Faster reactions Increase concentration ARAKS ANSWERS Drinking any amount of alcohol is CARS5.8 likely to: Drinking any amount of alcohol is likely to: Improve your awareness of danger Increase the speed of your reactions Worsen your judgment of speed Slow down your reactions to hazards AVARENESS MARK 3 ANSWERS You are invited to a pub lunch. You know that you will have to drive in the evening. What is your best course of action? What is your best concentration when driving other than alcoholic drinks? What else can seriously affect your concentration when driving other than alcoholic drinks? What else can seriously affect your concentration when driving other than alcoholic drinks? HAZARD AWARENESS AVAREA ANSWERS Faster reactions Increase concentration Improve your awareness Avoir judgment of speed Worsen your judgment of speed Avoir meal with your alcohol drinks Have some milk before drinking alcohol Avoid mixing your alcoholic drinks Volud music Viriedness Tined windows Drugs How does alcohol affect your driving? It improves your co-ordination It increases your awareness It speeds up your reactions Vireduces your concentration	CARS5.7	<u> </u>	
AWARENESS MARK 3 ANSWERS Drinking any amount of alcohol is lincrease concentration V Reduce co-ordination V Give a false sense of confidence Improve your awareness of danger Increase the speed of your reactions Worsen your judgment of speed V Slow down your reactions to hazards Vou are invited to a pub lunch. You know that you will have to drive in the evening. What is your best course of action? What else can seriously affect your concentration when driving other than alcoholic drinks? What else can seriously affect your concentration when driving other than alcoholic drinks? What else can seriously affect your concentration when driving other than alcoholic drinks? What else can seriously affect your concentration when driving other than alcoholic drinks? U Loud music V Loud music V Tiredness Tinted windows V Drugs Tinted windows V Drugs It improves your co-ordination It increases your awareness It speeds up your reactions V It reduces your concentration	1147400	driving?	
Increase concentration A287 Drinking any amount of alcohol is likely to: HAZARD HAZA	HAZARD AWARENESS		
A287 Drinking any amount of alcohol is likely to: HAZARD MARK 3 ANSWERS A288 You are invited to a pub lunch. You know that you will have to drive in the evening. What is your best course of action? A289 What else can seriously affect your CARS5.10 concentration when driving other than alcoholic drinks? A289 What else can seriously affect your CARS5.10 concentration when driving other than alcoholic drinks? A280 What else can seriously affect your CARS5.10 concentration when driving other than alcoholic drinks? A280 What else can seriously affect your COndact lenses Tinted windows A290 How does alcohol affect your driving? A290 It improves your co-ordination It increases your awareness It speeds up your reactions It reduces your concentration			Increase concentration
Improve your awareness of danger Increase the speed of your reactions	MARK 3 ANSWERS		✓ Reduce co-ordination
Improve your awareness of danger Increase the speed of your reactions	1207	Drinking any amount of alcohol is	✓ Civo a false conse of confidence
Increase the speed of your reactions Worsen your judgment of speed Slow down your reactions to hazards Vou are invited to a pub lunch. You know that you will have to drive in the evening. What is your best course of action? What else can seriously affect your concentration when driving other than alcoholic drinks? What else can seriously affect your concentration when driving other than alcoholic drinks? What else can seriously affect your concentration when driving other than alcoholic drinks? It improves your co-ordination driving? It increases the speed of your reactions Worsen your judgment of speed Worsen your judgment of speed Worsen your judgment of speed Vorsen your judgment of speed Vorsen your judgment of speed Vales Have some milk before drinking alcohol Avoid mixing your alcoholic drinks Volt drink any alcohol at all Volt drink any alcohol at all Volt drinks Volt drinks any alcohol at all Volt drinks any alcohol drinks Volt drinks any alcohol at all Volt drinks any alcohol drinks Volt drinks any alcohol			
AWARENESS AWARENESS AWARK 3 ANSWERS You are invited to a pub lunch. You know that you will have to drive in the evening. What is your best course of action? What else can seriously affect your concentration when driving other than alcoholic drinks? What else can seriously affect your concentration when driving other than alcoholic drinks? What else can seriously affect your concentration when driving other than alcoholic drinks? Tiredness Contact lenses Tinted windows ✓ Drugs Ti improves your co-ordination It increases your awareness It speeds up your reactions ✓ It reduces your concentration ✓ It reduces your concentration	0711100.0	intery to:	
AZARD AWARENSS AVou are invited to a pub lunch. You know that you will have to drive in the evening. What is your best course of action? AZARD AWARENESS AWARK 1 ANSWER AVOI are invited to a pub lunch. You know that you will have to drive in the evening. What is your best course of action? Avoid mixing your alcoholic drinks ✓ Not drink any alcohol at all ✓ Tiredness Contact lenses Tinted windows ✓ Drugs AZARD AWARENESS AARK 3 ANSWERS ARRA 3 ANSWERS AVOID TIREDNESS Tinted windows ✓ Drugs It improves your co-ordination It increases your awareness It speeds up your reactions ✓ It reduces your concentration	HAZARD		
A288 You are invited to a pub lunch. You know that you will have to drive in the evening. What is your best course of action? AWARENESS MARK 1 ANSWER What else can seriously affect your concentration when driving other than alcoholic drinks? AWARENESS MARK 3 ANSWERS What else can seriously affect your concentration when driving other than alcoholic drinks? AWARENESS MARK 3 ANSWERS What else can seriously affect your concentration when driving other than alcoholic drinks? It improves your co-ordination drivinges the province of the province o	AWARENESS		
CARS5.9 know that you will have to drive in the evening. What is your best course of action? HAZARD AWARENESS MARK 1 ANSWER What else can seriously affect your concentration when driving other than alcoholic drinks? HAZARD AWARENESS MARK 3 ANSWERS Whose description will have to drive in the evening. What is your best course of action? Have some milk before drinking alcohol Avoid mixing your alcoholic drinks ✓ Not drink any alcohol at all ✓ Loud music ✓ Tiredness Contact lenses Tinted windows ✓ Drugs How does alcohol affect your driving? It improves your co-ordination It increases your awareness It speeds up your reactions ✓ It reduces your concentration	MARK 3 ANSWERS		Slow down your rodottons to nazards
the evening. What is your best course of action? Avoid mixing your alcoholic drinks Not drink any alcohol at all Avoid mixing your alcoholic drinks Not drink any alcohol at all Avoid mixing your alcoholic drinks Not drink any alcohol at all Avoid mixing your alcoholic drinks Not drink any alcohol at all Loud music Tiredness Contact lenses Tinted windows Drugs Avoid mixing your alcoholic drinks It iredness Tonted windows Torugs It improves your co-ordination It increases your awareness It speeds up your reactions It reduces your concentration	4288	You are invited to a pub lunch. You	Eat a hot meal with your alcohol drinks
HAZARD AWARK 1 ANSWER What else can seriously affect your concentration when driving other than alcoholic drinks? HAZARD AWARK 3 ANSWERS What else can seriously affect your concentration when driving other than alcoholic drinks? ✓ Loud music ✓ Tiredness Contact lenses Tinted windows ✓ Drugs How does alcohol affect your driving? It improves your co-ordination It increases your awareness It speeds up your reactions ✓ It reduces your concentration	CARS5.9	<u> </u>	Have some milk before drinking alcohol
AVARENESS MARK 1 ANSWER What else can seriously affect your concentration when driving other than alcoholic drinks? HAZARD AVWARENESS MARK 3 ANSWERS What else can seriously affect your concentration when driving other than alcoholic drinks? Contact lenses Tinted windows V Drugs It improves your co-ordination It increases your awareness It speeds up your reactions V It reduces your concentration		3	
What else can seriously affect your concentration when driving other than alcoholic drinks? HAZARD AWARENESS MARK 3 ANSWERS What else can seriously affect your concentration when driving other than alcoholic drinks? Contact lenses Tinted windows ✓ Drugs It improves your co-ordination It increases your awareness It speeds up your reactions ✓ It reduces your concentration		course of action?	✓ Not drink any alcohol at all
CARS5.10 concentration when driving other than alcoholic drinks? HAZARD AWARENESS MARK 3 ANSWERS Contact lenses Tinted windows Drugs Tinted windows Drugs It improves your co-ordination It increases your awareness It speeds up your reactions HAZARD AWARENESS HAZARD AWARENESS It reduces your concentration	MARK 1 ANSWER		
CARS5.10 concentration when driving other than alcoholic drinks? HAZARD AWARENESS MARK 3 ANSWERS Contact lenses Tinted windows Drugs Tinted windows Drugs It improves your co-ordination It increases your awareness It speeds up your reactions HAZARD AWARENESS HAZARD AWARENESS It reduces your concentration			
than alcoholic drinks? Contact lenses Tinted windows ✓ Drugs 4290 How does alcohol affect your CARS5.11 driving? It improves your co-ordination It increases your awareness It speeds up your reactions ✓ It reduces your concentration		,	
Tinted windows ✓ Drugs 4290 How does alcohol affect your CARS5.11 driving? It improves your co-ordination It increases your awareness It speeds up your reactions ✓ It reduces your concentration	CAK33. IU	· · · · · · · · · · · · · · · · · · ·	
AVARENESS MARK 3 ANSWERS To Drugs A290 How does alcohol affect your advanced by the province of the pro	HAZARD	triair aicorioile uritiks;	
4290 How does alcohol affect your CARS5.11 driving? HAZARD HAZARD AWARENESS HOW does alcohol affect your It improves your co-ordination It increases your awareness It speeds up your reactions ✓ It reduces your concentration	AWARENESS		
CARS5.11 driving? It increases your awareness It speeds up your reactions ✓ It reduces your concentration	MARK 3 ANSWERS		- Drugs
CARS5.11 driving? It increases your awareness It speeds up your reactions ✓ It reduces your concentration	MARK 3 ANSWERS		_ · Drugs
CARS5.11 driving? It increases your awareness It speeds up your reactions ✓ It reduces your concentration	4290	How does alcohol affect your	It improves your co-ordination
HAZARD ✓ It reduces your concentration	CARS5.11	<u> </u>	
AWARENESS TITEduces your concentration			It speeds up your reactions
	HAZARD AWARENESS		✓ It reduces your concentration

4291	After drinking alcohol heavily you	<u>√</u>	Your concentration may still be badly affected
CARS5.12	should not drive the following day.	<u>√</u>	You may still be over the legal limit
HAZARD	Why is this?		You will be well under the legal limit Your concentration will not be badly affected
AWARENESS			Your concentration will not be badly affected
MARK 2 ANSWERS			
4292	What advice should you give to a		Wait a short while and then drive home
CARS5.13	driver who has had a few alcoholic		Drive home carefully and slowly
1147400	drinks at a party?	✓	Go home by public transport
HAZARD AWARENESS			Have a strong cup of coffee and then drive home
MARK 1 ANSWER			
4293	You go to a social event and need		Drink plenty of milk before drinking alcohol
CARS5.14	to drive a short time after. What	-	Drink plenty of coffee after drinking alcohol
1147400	precautions should you take?	✓	Avoid drinking alcohol completely
HAZARD AWARENESS			Avoid drinking alcohol on an empty stomach
MARK 1 ANSWER			
4294	It is eight hours since you last had		You will have no alcohol in your system
CARS5.15	an alcoholic drink. Which TWO of		You will certainly be under the legal limit
	the following applies?	√	You may still be unfit to drive
HAZARD AWARENESS		✓	You may still be over the legal limit
MARK 2 ANSWERS			
4295	Your doctor has given you a course		The medicine you take may affect your hearing
CARS5.16	of medicine. Why should you ask if		You will have to let your insurance company know about the
	it is OK to drive?		medicine
HAZARD AWARENESS		✓	Some types of medicine can cause your reactions to slow down
MARK 1 ANSWER			Drugs make you a better driver by quickening your reactions
			<u> </u>
4296	You have been taking medicine for		If someone goes with you
CARS5.17	a few days which made you feel		At night on quiet roads
HAZARD	drowsy. Today you feel better but		If driving is really necessary
AWARENESS	still need to take the medicine. You should only drive:	√	After checking with your doctor
MARK 1 ANSWER	should only drive.		
4297	You become ill. A doctor prescribes		Never drive at more than 30 kph
CARS5.18	drugs which are likely to affect		Drive only if someone is with you
HAZARD	your driving. You should:	<u>✓</u>	Not drive yourself
AWARENESS			Aviod busy roads

ability to drive may be impaired. You MUST: You are taking drugs that are likely to affect your driving. What should you do?	Only take smaller doses of any medicines ✓ Not drive after taking certain medicines See your doctor each time before you drive ✓ Be medically fit to drive ✓ Seek medical advice before driving Drive only for short distances Only drive if accompanied by a full licence-holder
You are taking drugs that are likely to affect your driving. What should	See your doctor each time before you drive ✓ Be medically fit to drive ✓ Seek medical advice before driving Drive only for short distances
to affect your driving. What should	 ✓ Be medically fit to drive ✓ Seek medical advice before driving Drive only for short distances
to affect your driving. What should	✓ Seek medical advice before driving Drive only for short distances
to affect your driving. What should	Drive only for short distances
to affect your driving. What should	Drive only for short distances
3	
,	orny arrest accompanies by a rain necessor metacr
	Limit your driving to essential journeys
If you are feeling tired it is best to	Keep changing speed to improve concentration
stop as soon as you can. Until then	Gently tap the steering wheel
you should:	Increase your speed to find a stopping place quickly
	✓ Ensure a supply of fresh air
Your reaction will be much slower	In rain
when driving:	Too quickly
	In fog
	✓ If tired
Which THRFF are likely to make	✓ Using a mobile phone
,	Looking in your wing mirror
driving?	Using your windscreen washers
	✓ Listening to loud music
	✓ Looking at road maps
•	✓ Ignore the error and stay calm
	Overtake as soon as possible Sound your horn to show your annoyance
nara. Tou snoulu	Flash your lights to show your annoyance
	stop as soon as you can. Until then you should: Your reaction will be much slower when driving: Which THREE are likely to make you lose concentration while

4306	Another driver does something		Sound your horn
CARS5.28	that upsets you. You should:	,	Flash your headlights several times
1147400			Let them know how you feel
HAZARD AWARENESS		√	Try not to react
MARK 1 ANSWER			
4307	An elderly person's driving ability		Give signals correctly
CARS5.29	could be affected because they		Understand road signs
LIAZADD	may be unable to:	✓	React very quickly
HAZARD AWARENESS			Obtain car insurance
MARK 1 ANSWER			
4308	You take the wrong route and find		Turn around and drive against the one-way
CARS5.30	you are well into a one-way street.		Reverse out of the road
HAZARD	You should:	✓	Continue to the end of the one-way street
AWARENESS			Reverse into a driveway
MARK 1 ANSWER			
4309 CARS5.31	What is the maximum permissible alcohol level above which a driver		Breath alcohol level of 20 mg/100ml or blood alcohol level of 60mm/100ml.
HAZARD	must not drive?	√	Breath alcohol level of 35 mg/100ml or blood alcohol level of 80mg/100ml.
AWARENESS			Breath alcohol level of 45 mg/100ml or blood alcohol level of
MARK 1 ANSWER			90mm/100ml.
			Breath alcohol level of 25 mg/100ml or blood alcohol level of 70mg/100ml.
4310	You are driving on a quiet country		Horse riders
CARS6.1	road. What should you expect to		Bicycles
VULNERABLE ROAD	see coming towards you on YOUR side of the road?	√	Pedestrians Metersystes
USERS			Motorcycles

4311 CARS_{6.2}

Which sign means that there may be people walking along the road?

VULNERABLE ROAD USERS

MARK 1 ANSWER











4312 CARS_{6.4}

VULNERABLE ROAD USERS

MARK 1 ANSWER

You are turning left into a side road and find pedestrians that are crossing. You must:

Switch on your hazard lights

Sound your horn

Wave them on

Wait for them to cross

4313

You are turning left at a junction. Pedestrians have suddenly started CARS6.5 to cross the road. You should:

Blow your horn and proceed

Stop and wave at them to cross

Go on giving them plenty of room

Give way to them

VULNERABLE ROAD USERS

MARK 1 ANSWER

You want to emerge from a junction but your view is partly restricted by parked vehicles. What should you do?

Stop get out and look along the main road to check

Sound your horn and pull out if there is no reply

Move out quickly but be prepared to stop

Stop then move slowly forward until you have a clear view

4314 CARS6.10

VULNERABLE ROAD **USERS**

MARK 1 ANSWER

4315	You are at the front of a queue of		To check for emerging traffic
CARS6.11	traffic waiting to turn right into a side road. Why is it important to	<u> </u>	To check for overtaking vehicles
/ULNERABLE ROAD	check your right mirror just before		To make sure the side road is clear
ISERS	turning?		To look for pedestrians about to cross
MARK 1 ANSWER			
1316	What should a driver do at a		Move off
CARS6.13	pelican crossing when the red and		Always wait for the green light before proceeding
/ULNERABLE ROAD	amber lights are on?		Give way to any pedestrians on the crossing
JSERS			Signal the pedestrian to cross
MARK 1 ANSWER			
1317 24DC (1.4	You have stopped at a pelican		Drive in front of the person
CARS6.14	crossing. A disabled person is		Edge forward slowly
/ULNERABLE ROAD	crossing slowly in front of you. The lights have now changed to green.	√	Allow the person to cross
JSERS	You should:		Sound your horn
Mark 2 answers	Tou should.		Be patient
			Drive behind the person
4318	As you approach a polican crossing		Flash your lights in case they have not heard you
CARS6.15	As you approach a pelican crossing the lights change to green but		Rev your engine to make them hurry
57 INOO. 10	elderly people are halfway across.		Wave them to cross as quickly as they can
/ULNERABLE ROAD	You should:	√	Wait because they will take longer to cross
JSERS			g
VIARK 1 ANSWER			
4319	Look at this picture. What is the		The car on the left may move off
CARS6.16	danger you should be most aware		The driver of the ice cream van may get out
	of?		The ice cream van may move off
JULNERABLE ROAD JSERS		✓	The child may run out into the road
MARK 1 ANSWER			
1320	You are driving past parked cars.		Brake sharply and flash your headlights
CARS6.17	You notice a wheel of a bicycle sticking out between them. What		Slow down and wave the cyclist across
/ULNERABLE ROAD			Accelerate past quickly and sound your horn
JSERS	should you do?	√	Slow down and be prepared to stop for a cyclist
MARK 1 ANSWER			
4221	Vou oro driving post a large of		Ctop and ways the shildren correct to fatal the in hall
4321 CARS6.18	You are driving past a lane of		Stop and wave the children across to fetch their ball
JAKJU. IŎ	parked cars and you notice a ball bouncing out into the road ahead.	√	Continue driving at the same speed and flash your headlight Slow down and be prepared to stop for children
/ULNERABLE ROAD	What should you do?		Continue driving at the same speed and sound your horn
JSERS			Sommue arring at the same speed and sound your norm
MARK 1 ANSWER			

4322 CARS6.19 If you are following a car driven by an elderly driver you should:

Stay close behind and drive carefully

Flash your lights and overtake

Be aware that the driver's reactions may not be as fast as yours

Expect the driver to drive badly

VULNERABLE ROAD USERS MARK 1 ANSWER

4323 CARS6.20

VULNERABLE ROAD

Which sign tells you that pedestrians may be walking in the road as there is no pavement?

✓



USERS
MARK 1 ANSWER







4324 CARS6.21 Which sign means there maybe elderly pedestrians likely to cross the road?





VULNERABLE ROAD USERS

MARK 1 ANSWER







4325 CARS6.22	If you see a pedestrian carrying a white stick, this shows that the	Elderly Deaf
VULNERABLE ROAD	person is:	
USERS		V BIIIIU
MARK 1 ANSWER		
4326	You are driving towards a	Wave to the person to wait
CARS6.23	pedestrian (zebra) crossing.	Wave to the person to cross
VULNERABLE ROAD	Waiting to cross is a person in a wheelchair. You should:	Continue on your way ✓ Be prepared to stop
USERS	Wheelerian. Tod should.	• be prepared to stop
MARK 1 ANSWER		
4327	What action should you take when	Tap the horn in case they are hard of hearing
CARS6.24	elderly people are crossing the	✓ Be patient and allow them to cross in their own time
VULNERABLE ROAD	road?	Rev the engine to let them know that you are waiting
USERS		Wave them across so they know that you have seen them
MARK 1 ANSWER		
4328	You should NEVER attempt to	✓ Just before you turn left
CARS6.27	overtake a cyclist:	On a dual carriageway
VULNERABLE ROAD		On a one-way street
USERS		Just before you turn right
MARK 1 ANSWER		
4329	If you are driving behind a cyclist	Go around the cyclist on the junction
CARS6.28	and you wish to turn left just	Pull alongside the cyclist and stay level until after the junction
VULNERABLE ROAD	ahead. You should:	✓ Hold back until the cyclist has passed the junction
USERS		Overtake the cyclist before the junction
MARK 1 ANSWER		
4330	You are coming up to a roundabout	Signal the cyclist to move across
CARS6.29	and a cyclist is signaling to turn	Give a horn warning
VULNERABLE ROAD USERS	right. What should you do:	Overtake on the right ✓ Give the cyclist plenty of room
MARK 1 ANSWER		
4331	You are driving behind three	Straight ahead
CARS6.30	cyclists. They approach a	Right
VI II VIEDVDI E DOVD	roundabout in the left-hand lane.	✓ Any direction
VULNERABLE ROAD USERS	In which direction should you expect the cyclists to go?	Left
	1	

4332 CARS6.31	You are approaching a roundabout and see a cyclist signal right. Why is	The cyclist thinks The highway Code does not apply to bicycles
VULNERABLE ROAD	the cyclist keeping to the left?	The cyclist is going to turn left instead
USERS		It is quicker route for cyclist
MARK 1 ANSWER		✓ The cyclist is slower and more vulnerable
4333	When you are overtaking a cyclist	The cyclist might have to make a right turn
CARS6.32	in the road you should leave as much room as you would give to a	The cyclist might get off the bike
VULNERABLE ROAD USERS	car. What is the main reason for this?	The cyclist might change lanes ✓ The cyclist might swerve
MARK 1 ANSWER	uiis:	
4334	Where should you take particular	On one-way streets
CARS6.38	care to look out for motorcyclists	✓ At junctions
VI II NEDADI E DOAD	and cyclists?	At zebra crossings
VULNERABLE ROAD USERS		On dual carriageways
MARK 1 ANSWER		
4335	In daylight an approaching	✓ So that the rider can be seen more easily
CARS6.39	motorcyclist is using a dipped headlight. Why?	The rider is inviting you to proceed
VULNERABLE ROAD		To improve the rider's vision To stop the battery overcharging
USERS		To stop the pattery overcharging
MARK 1 ANSWER		
4336 CARS6.42	You are driving behind a moped or a small motorcycle. You want to	Sound your horn as a warning and pull in front of the moped Pull alongside the moped and stay level until just before the
CAN30.42	turn left just ahead. You should:	junction
VULNERABLE ROAD	•	Overtake the moped before the junction
USERS MARK 1 ANSWER		✓ Stay behind until the moped has passed the junction
4337	At road junctions which THREE of	✓ Motorcyclists
CARS6.44	the following are most vulnerable?	✓ Cyclists
VULNERABLE ROAD		Lorry drivers Car drivers
USERS		✓ Pedestrians
MARK 3 ANSWERS		
4338	When emerging from a side road	✓ Motorcycles
CARS6.45	into a queue of traffic which road	Cars
	users can be difficult to see?	Milk floats Tractors
VULNERABLE ROAD USERS MARK 1 ANSWER		

4339 CARS6.46 VULNERABLE ROAD USERS	You want to turn right from a main road into a side road. Just before you turn you should:	<u> </u>	Stop and set the handbrake Select first gear Check for traffic overtaking on your right Cancel your right-turn signal
MARK 1 ANSWER			
4340	You are driving and ahead of you	✓	Slow moving
CARS6.48	there is a vehicle with a flashing		A school crossing patrol
VULNERABLE ROAD	amber beacon. This means it is:		A doctor's car Broken down
USERS			Di Okeii dowiii
MARK 1 ANSWER			
4341	An injured motorcyclist is lying		Remove the leather jacket
CARS6.50	unconscious in the road. You		Move the person off the road
VIII NIEDADI E DOAD	should:		Remove the safety helmet
VULNERABLE ROAD USERS		✓	Seek medical assistance
MARK 1 ANSWER			
4342	You are driving in town. There is a		The bus may remain stationary
CARS6.51	bus at the bus stop on the other		The bus may move off suddenly
	side of the road. Why should you		The bus may have broken down
VULNERABLE ROAD USERS	be careful?	✓	Pedestrians may come from behind the bus
MARK 1 ANSWER			
4343	How should you overtake horse		Use your horn just once to warn them
CARS6.52	riders?		Speed is not important but allow plenty of room
			Drive along their side and overtake as soon as possible
VULNERABLE ROAD USERS		✓	Drive slowly and leave plenty of room
MARK 1 ANSWER			
4344	You notice horse riders ahead of		Signal right
CARS6.53	you. What should you do FIRST?	√	Signal right Be prepared to slow down
J	Joan Time official you do finor:	-	Accelerate around them
VULNERABLE ROAD USERS			Pull out to the middle of the road
MARK 1 ANSWER			
4345	You are driving on a narrow	√	On left-hand bends
CARS6.54	country road. Where would you	-	On right-hand bends
	find it most difficult to see horses		When uphill
VULNERABLE ROAD USERS	and riders ahead of you?		When downhill
MARK 1 ANSWER			

4346	A horse rider is in the left-hand		Go ahead
CARS6.55	lane approaching a roundabout.		Turn left
VULNERABLE ROAD	The driver behind should expect the rider to:	_	Turn right
USERS	the fluctio.		Go in any direction
MARK 1 ANSWER			
4347	You are approaching a roundabout.		Sound your horn as a warning
CARS6.56	There are horses just ahead of you.	✓	Give them plenty of room
	You should:		Accelerate past as quickly as possible
VULNERABLE ROAD USERS			Treat them like any other vehicle
MARK 2 ANSWERS		<u>✓</u>	Be prepared to stop
4348	You see a group of horse riders as		Cut in front of them
CARS6.57	you approach a roundabout. They		Keep close of them
VIII NEDADI E DOAD	are signalling to go right but		Proceed as normal
VULNERABLE ROAD USERS	keeping well to the left. You	✓	Stay well back
MARK 1 ANSWER	should:		
IVIARK I ANSVVER			
4349	What is the MOST common cause		Mechanical failure
CARS6.58	of road accidents?	√	Driver error
			Road conditions
VULNERABLE ROAD USERS			Weather conditions
MARK 1 ANSWER			
4350	Which age group is most likely to		46 to 55-year-old
CARS6.60	be involved in traffic accidents?		55-year-olds and over
			36 to 45-year-old
VULNERABLE ROAD USERS		✓	18 to 25-year-old
MARK 1 ANSWER			
A2E1	Vou are following a learner driver	√	Do nation to you expect them to make micrakes
4351 CARS6.61	You are following a learner driver who stalls at a junction. What		Be patient as you expect them to make mistakes Immediately steer around them and drive on
	should you do?		Start to rev your engine if they take too long to restart
VULNERABLE ROAD USERS	•		Drive up close behind and flash your headlights
MARK 1 ANSWER			
4352	You are waiting to emerge left		The large vehicle can easily hide vehicles from the left
CARS7.4	from a minor road. A large vehicle		The large vehicle is difficult to steer in a straight line
-	is approaching from the right. You		The large vehicle can turn suddenly
OTHER TYPE OF VEHICLES	have time to turn, but you should	✓	The large vehicle can easily hide an overtaking vehicle
	wait. Why?		

4353	You are driving behind a large	Overtake quickly before the lorry moves out
CARS7.5	articulated vehicle (trailer). It is	Pass on the left as the vehicle moves out
OTLIED TYPE OF	going to turn left into a narrow	✓ Be prepared to stop behind it
OTHER TYPE OF VEHICLES	road. What action should you take?	Move out and overtake on the offside
MARK 1 ANSWER		
4354	You are driving behind a long	Overtake as it starts to slow down
CARS7.6	vehicle. It approaches a crossroads	✓ Stay well back and give it room
OTHER TYPE OF	and signals left, but moves out to	Assume the signal is wrong and it is really turning right
VEHICLES	the right. You should:	Get closer in order to pass it quickly
MARK 1 ANSWER		
4355	You are driving behind a long	Overtake on the right-hand side
CARS7.7	vehicle approaching a crossroad.	✓ Wait behind the long vehicle
OTHER TYPE OF	The driver signals right but moves	Report the driver to the police
OTHER TYPE OF VEHICLES	close to the left-hand kerb. What should you do?	Warn the driver of the wrong signal
MARK 1 ANSWER	should you do:	
4356	You are approaching a small	Follow the same course as the lorry
CARS7.8	roundabout. The long vehicle in	Overtake on the left
	front is signaling left but is	Sound your horn
OTHER TYPE OF VEHICLES	positioned over to the right. You should:	✓ Keep well back
MARK 1 ANSWER	Silouiu.	
4357	You keep well back while waiting to	Start to overtake
CARS7.9	overtake a large lorry. Another car	✓ Drop back further
OTHER TYPE OF	fills the gap. You should:	Flash your headlights
VEHICLES		Sound your horn
MARK 1 ANSWER		
4358	Before overtaking a large vehicle or	To offer other drivers a safe gap if they want to overtake yo
CARS7.10	lorry you should keep well back.	✓ To get the best view of the road ahead
	Why is this?	To leave a gap in case it stops and rolls back
OTHER TYPE OF VEHICLES		To give acceleration space to overtake quickly on blind bend

4359 CARS7.11 OTHER TYPE OF VEHICLES MARK 1 ANSWER	You wish to overtake a long, slow moving vehicle or lorry on a busy road with oncoming traffic. You should:	Stay behind until the driver waves you past Flash your headlights for the oncoming traffic to give way Follow it closely and keep moving out to see the road ahead ✓ Keep well back until you can see that it is clear
4360 CARS7.12 OTHER TYPE OF VEHICLES MARK 1 ANSWER	You are driving downhill. There is a car parked on the other side of the road partly blocking the road. Large, slow lorries are coming towards you. You should:	Pull over on the right behind the parked car ✓ Slow down and give way Speed up and get past quickly Keep going because you have the right of way
4361 CARS7.13 OTHER TYPE OF VEHICLES MARK 1 ANSWER	When about to overtake a long vehicle or lorry you should:	Flash your lights and wait for the driver to signal when it is safe ✓ Stay well back from the lorry to obtain a better view Drive close to the lorry in order to pass more quickly Sound the horn to warn the driver that you are there
4362 CARS7.15 OTHER TYPE OF VEHICLES MARK 2 ANSWERS	You are traveling behind a bus that suddenly pulls up at a bus stop. What should you do?	 ✓ Be ready to give way to the bus Pull in closely behind the bus ✓ Watch carefully for pedestrians Accelerate past the bus sounding your horn
4363 CARS7.16 OTHER TYPE OF VEHICLES MARK 2 ANSWERS	You are driving in a city. Ahead of you a bus is at a bus stop. Which TWO of the following should you do?	 ✓ Be prepared to give way if the bus suddenly moves off Continue at the same speed but sound your horn as warning ✓ Watch carefully for the sudden appearance of pedestrians Pass the bus as quickly as you possibly can
4364 CARS7.17 OTHER TYPE OF VEHICLES MARK 1 ANSWER	When you approach a bus that is about to move off from a bus stop you should:	Signal left and wave the bus on ✓ Allow it to pull away, if it is safe to do so Flash your headlights as you approach Get past before it moves
4365 CARS7.19 OTHER TYPE OF VEHICLES MARK 1 ANSWER	What is the effect of not keeping to the two second rule 'tailgating' when driving on a dry and good road surface?	When stationary vehicles are too close in a queue When a vehicle is with its back doors open When a vehicle delivering goods has its tailgate down ✓ When a driver is following another vehicle too closely

4366 CARS7.20

OTHER TYPE OF VEHICLES

MARK 1 ANSWER

You are following a large lorry on a wet road. Spray makes it difficult to see. You should:



✓	Drop back until you can see better
	Speed up and overtake quickly
	Keep close to the lorry away from the spray
	Put your headlights on full beam

4367 CARS7.21

OTHER TYPE OF VEHICLES

MARK 1 ANSWER

You are driving on a dualcarriageway with surface spray. You should use:

Your sidelights

✓ Your dipped headlights

Your rear fog lights

Your hazard flashers

4368 CARS8.1

VEHICLE HANDLING

MARK 2 ANSWERS

What are TWO main reasons why coasting downhill is dangerous or wrong?

It damages the engine

- ✓ You have less braking and steering control It puts more wear and tear on the tyres
- ✓ The vehicle will pick up speed Fuel consumption will be higher

4369 CARS8.3

VEHICLE HANDLING

MARK 1 ANSWER

Why is coasting wrong or dangerous?

The engine will run faster
It will make the engine stall
It will cause the car to skid

There is no engine braking

4370 CARS8.4

VEHICLE HANDLING

MARK 2 ANSWERS

Hills can affect the performance of your vehicle. Which TWO apply when driving up steep hills?

The engine will work harder

The steering will feel heavier
You will slow down sooner

Higher gears will pull better
Overtaking will be easier

4371

CARS8.5

VEHICLE

HANDLING

N//NDV 1 /\NIS\\//FE

You are approaching a bend at a high speed. You should begin to brake.

After changing gears

✓ Before the bend

After the bend
On the bend

MARK 1 ANSWER

4372 CARS8.6

VEHICLE HANDLING

MARK 1 ANSWER

You are following a vehicle at a safe distance on a wet and slippery road. Another driver overtakes you and pulls into the gap you have left. What should you do?

Stay close to the other vehicle until it moves on

Try to overtake safely as soon as you can

✓ Drop back to regain a safe distance
Flash your headlights as a warning

4373 CARS8.8	In which THREE of these situations may you overtake another vehicle	√	When the vehicle in front is to turn right When a slower vehicle is in the right-hand lane of a dual
ooo.o	on the inside, or the left?		carriageway
VEHICLE HANDLING			When you are in a one-way street
		✓	In slow-moving traffic queues when traffic in the right-hand
MARK 3 ANSWERS			lane is moving more slowly
4374	Which THREE of the following will		The street lighting
CARS8.9	affect your stopping distance?		The weather
VEHICLE			The time of day The tyres on your vehicle
HANDLING		<u> </u>	How fast you are going
MARK 3 ANSWERS			now rast you are going
4375	You are in a very heavy downpour.	✓	Doubled
CARS8.10	Your overall stopping distance is		No different
VEHICLE	likely to be:		Up to ten times greater Halved
HANDLING			naiveu
MARK 1 ANSWER			
4376	You have to make a journey in		Keep two seconds behind other vehicles
CARS8.15	foggy conditions. You should:		Never use demisters and windscreens wipers.
VEHICLE		√	Leave plenty of time for your journey
HANDLING			Follow closely other vehicle's tail lights
MARK 1 ANSWER			
4377	You are following other vehicles in		Keep together with the faster vehicles
CARS8.22	fog with your lights on. How else		Use your main beam instead of dipped headlights
VEHICLE	can you reduce the chances of		Keep close to the vehicle in front
HANDLING	being involved in an accident?		Reduce your speed and increase the gap
MARK 1 ANSWER			
4378	Why should you always reduce		Because the engine's colder
CARS8.23	your speed when driving in fog?		Because you could be dazzled by other people's fog lights
VEHICLE			Because the brakes do not work as well
HANDLING			Because it is more difficult to see events ahead
MARK 1 ANSWER			
4379	You are driving in fog. Why should		In case its brake lights dazzle you
CARS8.24	you keep well back from the		In case its fog lights dazzle you
VEHICLE	vehicle in front?	✓	In case it stops suddenly
HANDLING			In case it changes direction suddenly
MARK 1 ANSWER			

4380 CARS8.25	Using rear fog lights in clear		Be useful when towing a trailer
CAR30.23	daylight or tunnels will:	_	Make following drivers keep back Dazzle others drivers
VEHICLE			Give extra protection
HANDLING			Give extra protection
MARK 1 ANSWER			
4381	Which TWO of the following are		Wait until a bend so that you can see the oncoming
CARS8.30	correct? When overtaking at night		headlights
VELHOLE	you should:		Put headlights on full beam
VEHICLE HANDLING		<u>✓</u>	Beware of the bends in the road ahead
MARK 2 ANSWERS			Sound your horn twice before moving out
WARK 2 ANSWERS			Be careful because you can see less
4382	You are overtaking a car at night.		Your rear fog lights are switched on
CARS8.31	You must be sure that:		You have switched your lights to full beam before overtaking
			You flash your headlamps before overtaking
VEHICLE HANDLING		✓	You do not dazzle other road users
MARK 1 ANSWER			
4383	At night you are dazzled by		Put your hand over your eyes
CARS8.32	headlights of vehicles coming	✓	Slow down or stop
VEHICLE	towards you. You should:		Switch on your main beam headlights Pull down your sun visor
HANDLING			Full down your sun visor
MARK 1 ANSWER			
4384	You are dazzled by headlights of	✓	Slow down or stop
CARS8.33	oncoming vehicles when driving at		Flash your lights
	night. What should you do?		Drive faster past the oncoming car
VEHICLE HANDLING			Brake hard
MARK 1 ANSWER			
4205	Variance and a manuscript and at winds		Cincol wight and accord your barre
4385 CARS8.34	You are on a narrow road at night. A slower-moving vehicle ahead has		Signal right and sound your horn Flash your headlights before overtaking
UMN30.34	been signalling right for some time.		Overtake on the left
VEHICLE HANDLING	What should you do?	√	Wait for the signal to be cancelled before overtaking
MARK 1 ANSWER			
4386	Which TWO are correct? The	√	To pull into if the car behind wants to overtake
CARS8.35	passing places on a narrow single-		To turn the car around in if you are lost
-	track road are:		For stopping and checking your route
VEHICLE HANDLING		√	To pull into if an oncoming vehicle wants to proceed
I I AINDLING			For taking a rest from driving

4387	You see a vehicle coming towards	Put on your hazard warning lights
CARS8.36	you on a narrow single-track road.	Do an emergency stop
VEHICLE	You should:	✓ Stop at a passing place
HANDLING		Reverse back to the main road
MARK 1 ANSWER		
4200	A	Davids a communicate to the communicate
4388 CARS9.1	As soon as you join a dual	Position your vehicle in the centre lane
CARS9. I	carriageway you should normally:	Readjust your mirrors Try to overtake
DUAL		✓ Keep in the left lane
CARRIAGEWAY RULES		Keep III the left lane
MARK 1 ANSWER		
4389	When joining a dual carriageway	Come to a stop before joining the dual carriageway
CARS9.2	you must always:	Stop at the end of the acceleration lane
	- -	Use the hard shoulder
DUAL CARRIAGEWAY		✓ Give way to traffic already on the dual carriageway
RULES		
MARK 1 ANSWER		
4390	A fundamental rule when driving	Try to keep above 50 kph to prevent congestion
CARS9.3	on a dual carriageway is:	✓ Keep to the left lane unless overtaking
	3	Overtake on the side that is clearest
DUAL CARRIAGEWAY RULES		Use the lane that has least traffic
MARK 1 ANSWER		
4391	You are driving on a dual	There is a police speed check up ahead
CARS9.4	carriageway and the car ahead	The other car is going to change lanes
071110711	shows its hazard lights for a short time. This tells you that:	✓ Traffic ahead is slowing or stopping suddenly
DUAL		The driver wants you to overtake
CARRIAGEWAY RULES		
MARK 1 ANSWER		
4392	You are driving on a dual	✓ Switch on your hazard lights
CARS9.5	carriageway. You have to slow	Flash your headlights
	down quickly due to a hazard. You	Sound your horn
DUAL CARRIAGEWAY RULES	should:	Switch on your headlights
MARK 1 ANSWER		
4393	Which vehicles are normally fitted	Coastguard
CARS9.6	with amber flashing beacons on	✓ Maintenance vehicles
	the roof?	Blood transfusion team
DUAL		✓ Breakdown recovery vehicles
CARRIAGEWAY RULES		Doctor's car

Stopping when you are tired Leaving the dual-carriageway After a breakdown you need to rejoin the main carriageway of a multi-lane-carriageway from the hard shoulder until someone flashes their headlights at you Move out onto the carriageway using your hazard lights Gain speed on the hard shoulder before moving out onto the carriageway then build up your speed The minimum safe time gap to keep between you and the vehicle in front in good conditions is at least: The minimum safe time gap to keep between you and the vehicle in front in good conditions is at least: The minimum safe time gap to keep between you and the vehicle in front in good conditions is at least: The minimum safe time gap to keep between you and the vehicle in front in good conditions is at least: The minimum safe time gap to keep between you and the vehicle in front in good conditions is at least: The minimum safe time gap to keep between you and the vehicle in front in good conditions is at least: The minimum safe time gap to keep between you and the vehicle in front in good conditions is at least: The minimum safe time gap to keep between you and the vehicle in front in good conditions is at least: The minimum safe time gap to keep between you and the vehicle in front in good conditions is at least: The minimum safe time gap to keep between you and the vehicle in front in good conditions is at least: The minimum safe time gap to keep between you and the vehicle in front in good conditions is at least: In any lane In the infr-hand lane On the hard shoulder Make a U-turn at the next gap in the central reservation Carefully reverse on the hard shoulder The patential safe and the patential safe and the left-hand lane Carefully reverse on the hard shoulder To overtake slow-moving traffic To gain lawful access into a property The safe dual-carriageway Move out onto the carriageway then build up your speed In the left-hand lane Carefully reverse on the hard shoulder The patential safe and the patential safe and the paten	4394	What should you use the hard	 Stopping in an emergency
Leaving the dual-carriageway RILL 15 After a breakdown you need to rejoin the main carriageway of a multi-lane-carriageway from the hard shoulder. You should: ATTER MILL 15 BURLA 1899 PORT OF THE MILL 1899 PORT OF TH	CARS9.7		
Additional processing the bard shoulder until someone flashes their rejoin the main carriageway from the hard shoulder. You should: Additional processing the bard shoulder until someone flashes their headlights at you. Move out not the carriageway using your hazard lights. Additional processing the bard shoulder until someone flashes their headlights at you. Move out not the carriageway using your hazard lights. Additional processing the bard shoulder until someone flashes their headlights at you. Move out not the carriageway using your hazard lights. Additional processing the bard shoulder before moving out onto the carriageway then build up your speed. Three seconds. One second In front in good conditions is at least: You are intending to leave the witt. Before you reach the exit you should normally position your vehicle: You are driving on a multi-lane-carriageway by mistake, you go past the exit that you wanted to take. You should: You are driving on a multi-lane-carriageway by mistake, you go past the exit that you wanted to take. You should: You may drive over a footpath: What is the national speed limit outside built up areas unless otherwise indicated for cars and motorcycles? What is the national speed limit outside built up areas unless otherwise indicated for cars and motorcycles?	DIIAI	carriageway for?	 11 0
After a breakdown you need to rejoin the main carriageway of a multi-lane-carriageway for a multi-lane-carriageway for a multi-lane-carriageway and the exit. Before you reach the exit you should: After a breakdown you need to rejoin the main carriageway of a multi-lane-carriageway to the hard shoulder until someone flashes their headlights at you Move out onto the carriageway using your hazard lights. Gain speed on the hard shoulder before moving out onto the carriageway then build up your speed. Move out onto the carriageway then build up your speed. The minimum safe time gap to keep between you and the vehicle in front in good conditions is at least: The minimum safe time gap to keep between you and the vehicle in front in good conditions is at least: Three seconds One second Four seconds Three seconds Thre	CARRIAGEWAY		 Leaving the dual-carriageway
CARS9.8 rejoin the main carriageway of a multi-lane-carriageway from the hard shoulder. You should: ### Move out onto the carriageway using your hazard lights with the hard shoulder before moving out onto the carriageway. ### Move out onto the carriageway then build up your speed. ### Move out onto the carriageway then build up your speed. ### Move out onto the carriageway then build up your speed. ### Move out onto the carriageway then build up your speed. ### Move out onto the carriageway then build up your speed. ### Move out onto the carriageway then build up your speed. ### Move out onto the carriageway then build up your speed. ### Move out onto the carriageway then build up your speed. ### Move out onto the carriageway then build up your speed. ### Move out onto the carriageway then build up your speed. ### Move out onto the carriageway then build up your speed. ### Move out onto the carriageway then build up your speed. ### Move out onto the carriageway then build up your speed. ### Move out onto the carriageway then build up your speed. ### Move out onto the carriageway then build up your speed. ### Move out onto the carriageway. ### In any lane ### In any lan	MARK 1 ANSWER		
MOVE OUT ONTO the carriageway using your hazard lights GARRIAGEWAY MOVE OUT ONTO the carriageway using your hazard lights Garriageway Move out onto the carriageway using your hazard lights Garriageway Move out onto the carriageway then build up your speed The minimum safe time gap to keep between you and the vehicle in front in good conditions is at least: DUAL CARRIAGEWAY MOVE The minimum safe time gap to keep between you and the vehicle in front in good conditions is at least: Three seconds One second Four seconds Three seconds One second Four seconds Three seconds One second In the left-hand lane on the hard shoulder Four seconds On the hard shoulder In the left-hand lane On the hard shoulder In the middle lane Make a U-turn at the next gap in the central reservation Carefully reverse in the left-hand lane Carefully reverse on the hard shoulder To overtake slow-moving out onto the carriageway using your hazard lights On the hard shoulder before moving out onto the carriageway Move out onto the carriageway using your hazard lights On the hard shoulder before moving out onto the carriageway Three seconds In any lane In any lane In the left-hand lane On the hard shoulder In the middle lane Make a U-turn at the next gap in the central reservation Carefully reverse in the left-hand lane Carefully reverse on the hard shoulder To overtake slow-moving traffic Move out onto the carriageway Move out onto the carriageway Three seconds In the left-hand lane In the left-hand lane Carefully reverse on the hard shoulder To overtake slow-moving traffic To overtake slow-moving traffic To overtake slow-moving traffic To overtake slow-moving traffic Move out onto the carriageway Three seconds	4395 CARS9.8	3	
AGARRIAGEWAY RULES The minimum safe time gap to keep between you and the vehicle in front in good conditions is at least: Three seconds One second Four seconds One second Four seconds Three seconds One second Four seconds Three seconds I have seconds Three seconds I have seconds Three seconds I have secon			Move out onto the carriageway using your hazard lights
A396 CARS9.9 infront in good conditions is at least: A397 CARRAGEWAY RULES AMARK I ANSWER You are intending to leave the multi-lane-carriageway at the next exit. Before you reach the exit you should normally position your vehicle: A398 CARS9.10 DUAL color of the exit you should commally position your vehicle: A398 CARS9.11 DUAL carriageway. By mistake, you go past the exit that you wanted to take. You should: A398 CARS9.11 DUAL carriageway. By mistake, you go past the exit that you wanted to take. You should: CARRIAGEWAY AMAKK I ANSWER You may drive over a footpath: When the pavement is very wide To overtake slow-moving traffic ✓ To gain lawful access into a property A400 CARS10.3 What is the national speed limit outside built up areas unless otherwise indicated for cars and motorcycles? Three seconds One second In the esconds ✓ In the left-hand lane ✓ In the next gap in the central reservation ✓ Carry on to the next exit Carefully reverse on the hard shoulder If no pedestrians are near When the pavement is very wide To overtake slow-moving traffic ✓ To gain lawful access into a property A400 CARS10.3 What is the national speed limit outside built up areas unless otherwise indicated for cars and motorcycles? A500 Three seconds One second In the left-hand lane ✓ In the left-hand lane ✓ Carry on to the next exit Carefully reverse in the left-hand lane ✓ Carefully reverse on the hard shoulder When the pavement is very wide To overtake slow-moving traffic ✓ To gain lawful access into a property A400 What is the national speed limit outside built up areas unless otherwise indicated for cars and motorcycles? A500 Three seconds One seconds In the left-hand lane ✓ To gain lawful access into a property	CARRIAGEWAY	hard shoulder. You should:	 carriageway
DUAL CARRIAGEWAY RULES MARK 1 ANSWER Keep between you and the vehicle in front in good conditions is at least: ✓ Two seconds ✓ Two seconds ✓ Two seconds ✓ Two seconds ✓ In any lane ✓ In the left-hand lane ✓ In the left-hand lane ✓ In the hard shoulder ☐ In the middle lane ✓ Carry on to the next exit to carriageway. By mistake, you go past the exit that you wanted to take. You should: CARRIAGEWAY RULES MARK 1 ANSWER ✓ Make a U-turn at the next gap in the central reservation ✓ Carry on to the next exit Carefully reverse in the left-hand lane Carefully reverse on the hard shoulder When the pavement is very wide To overtake slow-moving traffic ✓ To gain lawful access into a property ### Upper Carry ### Upp	MARK 1 ANSWER		 Move out onto the carriageway then build up your speed
DUAL CARRYAGEWAY RULES MARK 1 ANSWER Keep between you and the vehicle in front in good conditions is at least: ✓ Two seconds ✓ In the left-hand lane ✓ In the left-hand lane ✓ In the middle lane ✓ In the middle lane ✓ In the middle lane ✓ Carry on to the next exit Carefully reverse in the left-hand lane Carefully reverse on the hard shoulder Carefully reverse on the hard shoulder ✓ Carefully reverse on the hard shoulder ✓ Carefully reverse on the hard shoulder ✓ Carefully reverse in the left-hand lane Carefully reverse on the hard shoulder ✓ Carefully reverse in the left-hand lane Carefully reverse on the hard shoulder ✓ Carefully reverse on the hard shoulder ✓ To overtake slow-moving traffic ✓ To gain lawful access into a property ✓ To gain lawful access into a property ✓ To oklaborate the carefully reverse in the left of oklaborate the carefully reverse in the left of overtake slow-moving traffic ✓ To gain lawful access into a property	4204	The minimum cafe time gan to	Three seconds
In front in good conditions is at least: Four seconds			
DUAL CARRIAGEWAY RULES A397 You are intending to leave the multi-lane-carriageway at the next exit. Before you reach the exit you should normally position your vehicle: A398 CARS9.11 DUAL CARRIAGEWAY RULES A398 CARS9.11 CARRIAGEWAY RULES A399 CARS10.1 RULES OF THE ROAD What is the national speed limit outside built up areas unless otherwise indicated for cars and motorcycles? A399 CARS10.3 What is the national speed limit outside built up areas unless otherwise indicated for cars and motorcycles? Two seconds In any lane ✓ In the left-hand lane ✓ Carry on to the next gap in the central reservation ✓ Carry on to the next exit Carefully reverse in the left-hand lane Carefully reverse on the hard shoulder If no pedestrians are near When the pavement is very wide To overtake slow-moving traffic ✓ To gain lawful access into a property 4400 CARS10.3 What is the national speed limit outside built up areas unless otherwise indicated for cars and motorcycles? 50 kph	J. 11.0 / . /	•	
A397 CARS9.10 DUAL CARRIAGEWAY RULES AVOu are intending to leave the multi-lane-carriageway at the next exit. Before you reach the exit you should normally position your vehicle: A398 A398 CARS9.11 CARS9.11 CARRIAGEWAY RULES AWARK 1 ANSWER ANSWER AVOu are driving on a multi-lane-carriageway. By mistake, you go past the exit that you wanted to take. You should: CARS10.1 RULES OF THE ROAD What is the national speed limit outside built up areas unless otherwise indicated for cars and motorcycles? In the left-hand lane ✓ In the left-hand lane ✓ Carry on to the next gap in the central reservation ✓ Carry on to the next exit Carefully reverse in the left-hand lane Carefully reverse on the hard shoulder If no pedestrians are near When the pavement is very wide To overtake slow-moving traffic ✓ To gain lawful access into a property 100kph 60kph 50 kph 50 kph	CARRIAGEWAY	•	
CARS9.10 DUAL CARRIAGEWAY RULES MARK 1 ANSWER Multi-lane-carriageway at the next exit. Before you reach the exit you should normally position your vehicle: MARK 1 ANSWER You are driving on a multi-lane-carriageway. By mistake, you go past the exit that you wanted to take. You should: CARS9.11 DUAL CARRIAGEWAY RULES You are driving on a multi-lane-carriageway. By mistake, you go past the exit that you wanted to take. You should: CARRIAGEWAY RULES MARK 1 ANSWER Make a U-turn at the next gap in the central reservation Carefully reverse in the left-hand lane Carefully reverse on the hard shoulder Carefully reverse on the hard shoulder If no pedestrians are near When the pavement is very wide To overtake slow-moving traffic ✓ To gain lawful access into a property MARK 1 ANSWER What is the national speed limit outside built up areas unless otherwise indicated for cars and motorcycles? MOVED TO SET THE ROAD OUTSIDE TO SET THE ROAD MARK 1 ANSWER Make a U-turn at the next gap in the central reservation Carefully reverse on the hard shoulder Carefully reverse on the hard shoulder In the middle lane Make a U-turn at the next gap in the central reservation Carefully reverse on the hard shoulder Carefully reverse on the hard shoulder To overtake slow-moving traffic ✓ To gain lawful access into a property 100kph 60kph 50kph 50kph 50kph	MARK 1 ANSWER		
DUAL CARRIAGEWAY RULES MARK 1 ANSWER You are driving on a multi-lane-carriageway. By mistake, you go past the exit that you wanted to take. You should: MARK 1 ANSWER You are driving on a multi-lane-carriageway. By mistake, you go past the exit that you wanted to take. You should: CARRIAGEWAY RULES MARK 1 ANSWER You may drive over a footpath: GARS10.1 When the pavement is very wide To overtake slow-moving traffic ✓ To gain lawful access into a property What is the national speed limit outside built up areas unless otherwise indicated for cars and motorcycles? When the pavement is very wide 100kph			 y .
DUAL CARRIAGEWAY RULES MARK 1 ANSWER You are driving on a multi-lane-carriageway. By mistake, you go past the exit that you wanted to take. You should: MARK 1 ANSWER You may drive over a footpath: GARS10.1 RULES OF THE ROAD What is the national speed limit outside built up areas unless otherwise indicated for cars and motorcycles? In the middle lane Make a U-turn at the next gap in the central reservation ✓ Carry on to the next exit Carefully reverse in the left-hand lane Carefully reverse on the hard shoulder If no pedestrians are near When the pavement is very wide To overtake slow-moving traffic ✓ To gain lawful access into a property 100kph 60kph 50 kph 50 kph	CARS9.10		
AARSHAEWAY RULES Wehicle: Wark 1 ANSWER You are driving on a multi-lane- carriageway. By mistake, you go past the exit that you wanted to take. You should: Wake a U-turn at the next gap in the central reservation ✓ Carry on to the next exit Carefully reverse in the left-hand lane Carefully reverse on the hard shoulder Use Sof The ROAD What is the national speed limit CARS10.3 Outside built up areas unless otherwise indicated for cars and motorcycles? Wehat I answer Make a U-turn at the next gap in the central reservation ✓ Carry on to the next exit Carefully reverse on the hard shoulder If no pedestrians are near When the pavement is very wide To overtake slow-moving traffic ✓ To gain lawful access into a property 100kph 60kph ✓ 80kph 50 kph 50 kph	DHAI	3	
A398 You are driving on a multi-lane- carriageway. By mistake, you go past the exit that you wanted to take. You should: A399 You may drive over a footpath: RULES OF THE ROAD What is the national speed limit outside built up areas unless otherwise indicated for cars and RULES OF THE ROAD You are driving on a multi-lane- carriageway. By mistake, you go past the exit that you wanted to take. You should: Carefully reverse in the left-hand lane Carefully reverse on the hard shoulder If no pedestrians are near When the pavement is very wide To overtake slow-moving traffic ✓ To gain lawful access into a property 4400 CARS10.3 Okph √ 80kph √ 80kph 50 kph	CARRIAGEWAY	3.	In the middle lane
CARS9.11 carriageway. By mistake, you go past the exit that you wanted to take. You should: CARRIAGEWAY RULES MARK 1 ANSWER You may drive over a footpath: CARS10.1 RULES OF THE ROAD What is the national speed limit Outside built up areas unless otherwise indicated for cars and RULES OF THE ROAD RULES OF THE ROAD What is the national speed limit outside built up areas unless otherwise indicated for cars and motorcycles? ✓ Carry on to the next exit Carefully reverse in the left-hand lane Carefully reverse on the hard shoulder ✓ Carry on to the next exit Carefully reverse on the hard shoulder ✓ To padestrians are near When the pavement is very wide To overtake slow-moving traffic ✓ To gain lawful access into a property ✓ 80kph ✓ 80kph ✓ 80kph ✓ 80kph	MARK 1 ANSWER		
DUAL CARRIAGEWAY RULES MARK 1 ANSWER You may drive over a footpath: RULES OF THE ROAD What is the national speed limit CARS10.3 Outside built up areas unless otherwise indicated for cars and motorcycles? Past the exit that you wanted to take. You should: Carefully reverse in the left-hand lane Carefully reverse on the hard shoulder Carefully reverse on the hard shoulder If no pedestrians are near When the pavement is very wide To overtake slow-moving traffic ✓ To gain lawful access into a property 100kph 60kph ✓ 80kph 50 kph 50 kph		<u> </u>	 <u> </u>
DUAL CARRIAGEWAY RULES MARK 1 ANSWER You may drive over a footpath: CARS 10.1 RULES OF THE ROAD What is the national speed limit CARS 10.3 Outside built up areas unless otherwise indicated for cars and motorcycles? Takke. You should: Carefully reverse on the hard shoulder If no pedestrians are near When the pavement is very wide To overtake slow-moving traffic ✓ To gain lawful access into a property 100kph 60kph 50 kph 50 kph	CARS9.11		 ·
A399 You may drive over a footpath: CARS10.1 RULES OF THE ROAD What is the national speed limit outside built up areas unless otherwise indicated for cars and ROAD RULES OF THE ROAD What is the national speed limit outside built up areas and motorcycles? Salestary reverse of the ratio a should: If no pedestrians are near When the pavement is very wide To overtake slow-moving traffic ✓ To gain lawful access into a property 100kph 60kph ✓ 80kph 50 kph	DUAL	•	 3
A399 You may drive over a footpath: CARS10.1 When the pavement is very wide To overtake slow-moving traffic ✓ To gain lawful access into a property A400 CARS10.3 What is the national speed limit outside built up areas unless otherwise indicated for cars and motorcycles? If no pedestrians are near When the pavement is very wide To overtake slow-moving traffic ✓ To gain lawful access into a property 100kph 60kph ✓ 80kph 50 kph	CARRIAGEWAY	take. You should:	Carefully reverse on the hard shoulder
CARS10.1 RULES OF THE ROAD MARK 1 ANSWER When the pavement is very wide To overtake slow-moving traffic ✓ To gain lawful access into a property 4400 What is the national speed limit outside built up areas unless otherwise indicated for cars and motorcycles? RULES OF THE ROAD When the pavement is very wide To overtake slow-moving traffic ✓ To gain lawful access into a property 4400 4400 What is the national speed limit outside built up areas unless otherwise indicated for cars and motorcycles? 50 kph	MARK 1 ANSWER		
To overtake slow-moving traffic ✓ To gain lawful access into a property 4400 What is the national speed limit CARS10.3 outside built up areas unless otherwise indicated for cars and ROAD RULES OF THE ROAD To overtake slow-moving traffic ✓ To gain lawful access into a property 100kph 60kph ✓ 80kph ✓ 80kph 50 kph		You may drive over a footpath:	 '
To gain lawful access into a property What is the national speed limit CARS10.3 Outside built up areas unless otherwise indicated for cars and RULES OF THE ROAD What is the national speed limit 100kph 60kph ✓ 80kph ✓ 80kph 50 kph	CARS10.1		 , ,
4400 What is the national speed limit CARS10.3 outside built up areas unless otherwise indicated for cars and ROAD motorcycles? 100kph 60kph ✓ 80kph 50 kph			
CARS10.3 outside built up areas unless otherwise indicated for cars and motorcycles? 50 kph 50 kph	MARK 1 ANSWER		
CARS10.3 outside built up areas unless otherwise indicated for cars and motorcycles? 50 kph 50 kph	4400	What is the national aread limit	100kph
otherwise indicated for cars and RULES OF THE ROAD otherwise indicated for cars and motorcycles? ✓ 80kph 50 kph		•	 '
RULES OF THE motorcycles? 50 kph	J. 11.0 10.0	•	
MARK 1 ANSWER			 -
	MARK 1 ANSWER		

riving along a street with hicles on the left-hand which THREE reasons u keep your speed down? an obstruction on your e road. You should: tractor ahead of you. You wertake but you are NOT is safe to do so. You ee of the following are y to take an unusual roundahouts?	 ✓ 80kph 100kph ✓ Children may run out from between the vehicles ✓ Drivers' doors may open ✓ Vehicles may be pulling out You may set off car alarms So that oncoming traffic can see you more clearly Accelerate to get past first ✓ Give way to oncoming traffic Wave oncoming vehicles through Drive on; it is your right of way
riving along a street with hicles on the left-hand which THREE reasons u keep your speed down? an obstruction on your e road. You should: tractor ahead of you. You wertake but you are NOT is safe to do so. You ee of the following are y to take an unusual	Children may run out from between the vehicles ✓ Drivers' doors may open ✓ Vehicles may be pulling out You may set off car alarms So that oncoming traffic can see you more clearly Accelerate to get past first ✓ Give way to oncoming traffic Wave oncoming vehicles through Drive on; it is your right of way Speed through but flash your lights to oncoming traffic Sound your horn to the slow vehicle to pull over Follow another overtaking vehicle through
hicles on the left-hand which THREE reasons a keep your speed down? an obstruction on your e road. You should: tractor ahead of you. You wertake but you are NOT is safe to do so. You ee of the following are y to take an unusual	 ✓ Drivers' doors may open ✓ Vehicles may be pulling out You may set off car alarms So that oncoming traffic can see you more clearly Accelerate to get past first ✓ Give way to oncoming traffic Wave oncoming vehicles through Drive on; it is your right of way Speed through but flash your lights to oncoming traffic Sound your horn to the slow vehicle to pull over Follow another overtaking vehicle through
hicles on the left-hand which THREE reasons a keep your speed down? an obstruction on your e road. You should: tractor ahead of you. You wertake but you are NOT is safe to do so. You ee of the following are y to take an unusual	 ✓ Drivers' doors may open ✓ Vehicles may be pulling out You may set off car alarms So that oncoming traffic can see you more clearly Accelerate to get past first ✓ Give way to oncoming traffic Wave oncoming vehicles through Drive on; it is your right of way Speed through but flash your lights to oncoming traffic Sound your horn to the slow vehicle to pull over Follow another overtaking vehicle through
hicles on the left-hand which THREE reasons a keep your speed down? an obstruction on your e road. You should: tractor ahead of you. You wertake but you are NOT is safe to do so. You ee of the following are y to take an unusual	 ✓ Drivers' doors may open ✓ Vehicles may be pulling out You may set off car alarms So that oncoming traffic can see you more clearly Accelerate to get past first ✓ Give way to oncoming traffic Wave oncoming vehicles through Drive on; it is your right of way Speed through but flash your lights to oncoming traffic Sound your horn to the slow vehicle to pull over Follow another overtaking vehicle through
which THREE reasons u keep your speed down? an obstruction on your e road. You should: tractor ahead of you. You wertake but you are NOT is safe to do so. You ee of the following are y to take an unusual	 ✓ Vehicles may be pulling out You may set off car alarms So that oncoming traffic can see you more clearly Accelerate to get past first Give way to oncoming traffic Wave oncoming vehicles through Drive on; it is your right of way Speed through but flash your lights to oncoming traff Sound your horn to the slow vehicle to pull over Follow another overtaking vehicle through
an obstruction on your e road. You should: tractor ahead of you. You wertake but you are NOT is safe to do so. You ee of the following are y to take an unusual	You may set off car alarms So that oncoming traffic can see you more clearly Accelerate to get past first ✓ Give way to oncoming traffic Wave oncoming vehicles through Drive on; it is your right of way Speed through but flash your lights to oncoming traff Sound your horn to the slow vehicle to pull over Follow another overtaking vehicle through
tractor ahead of you. You vertake but you are NOT is safe to do so. You ee of the following are y to take an unusual	Accelerate to get past first ✓ Give way to oncoming traffic Wave oncoming vehicles through Drive on; it is your right of way Speed through but flash your lights to oncoming traff Sound your horn to the slow vehicle to pull over Follow another overtaking vehicle through
tractor ahead of you. You vertake but you are NOT is safe to do so. You ee of the following are y to take an unusual	✓ Give way to oncoming traffic Wave oncoming vehicles through Drive on; it is your right of way Speed through but flash your lights to oncoming traff Sound your horn to the slow vehicle to pull over Follow another overtaking vehicle through
tractor ahead of you. You vertake but you are NOT is safe to do so. You ee of the following are y to take an unusual	✓ Give way to oncoming traffic Wave oncoming vehicles through Drive on; it is your right of way Speed through but flash your lights to oncoming traff Sound your horn to the slow vehicle to pull over Follow another overtaking vehicle through
tractor ahead of you. You vertake but you are NOT s safe to do so. You ee of the following are y to take an unusual	Wave oncoming vehicles through Drive on; it is your right of way Speed through but flash your lights to oncoming traff Sound your horn to the slow vehicle to pull over Follow another overtaking vehicle through
ee of the following are y to take an unusual	Drive on; it is your right of way Speed through but flash your lights to oncoming traff Sound your horn to the slow vehicle to pull over Follow another overtaking vehicle through
ee of the following are y to take an unusual	Speed through but flash your lights to oncoming traff Sound your horn to the slow vehicle to pull over Follow another overtaking vehicle through
ee of the following are y to take an unusual	Sound your horn to the slow vehicle to pull over Follow another overtaking vehicle through
ee of the following are y to take an unusual	Sound your horn to the slow vehicle to pull over Follow another overtaking vehicle through
ee of the following are y to take an unusual	Sound your horn to the slow vehicle to pull over Follow another overtaking vehicle through
ee of the following are y to take an unusual	Follow another overtaking vehicle through
y to take an unusual	✓ Not overtake if you are in doubt
y to take an unusual	
y to take an unusual	
y to take an unusual	Bread vans
•	✓ Horse riders
course at roundabouts?	Delivery vans
	✓ Long vehicles
	✓ Cyclists
	Estate cars
aving your vehicle parked	When in a 40 kph zone
When may you leave the	
engine running?	If you will be parked for less than five minutes
	✓ Not on any occasion
	3 3

4408	What is the nearest you may park	✓ 5 meters (16 feet)
CARS10.13	your vehicle to a junction?	15 meters (49 feet)
RULES OF THE		12 meters (39 feet)
ROAD		10 meters (32 feet)
MARK 1 ANSWER		
4409	You are finding it difficult to find a	Yes if you don't block people from crossing
CARS10.14	parking place in a busy town. You	Yes in order to drop off a passenger
RULES OF THE	can see there is space on the zigzag lines of a zebra crossing. Can you	No unless you stay with your car
ROAD	park there?	✓ No not under any circumstances
MARK 1 ANSWER	paint allered.	
4410	In which TWO places must you NOT	✓ At a bus stop
CARS10.15	park?	In a one-way street
DI II E0 05 7: -		In a side road
RULES OF THE ROAD		✓ Near a school entrance
MARK 2 ANSWERS		Near a police station
4411	Vou are looking for comowhere to	Use these spaces disabled or not
CARS10.17	You are looking for somewhere to park your vehicle. The area is full	Park if you stay with your vehicle
0711010.17	EXCEPT for spaces marked	Use these spaces when elsewhere is full
RULES OF THE	'disabled use'. You can:	✓ Not park there unless permitted
ROAD MARK 1 ANSWER		·
4410	Van and debt of the C. C. C. C.	Only if the cathery decided in the control of the cathery decided in
4412 CARS10.18	You are driving at night with full- beam headlights on. A vehicle is	Only if the other driver dips his headlights
CAR310.10	overtaking you. You should dip	Before the vehicles starts to pass you Some time after the vehicles has passed you
RULES OF THE	your lights:	✓ As soon as the vehicle passes you
ROAD	,	
MARK 1 ANSWER		
4413	You are driving on a two-lane	✓ Overtaking
CARS10.19	carriageway. For which TWO of the	Mending punctures
DILLEC OF THE	following would you use the right-	Constant high speed driving
RULES OF THE ROAD	hand lane?	Driving at the minimum allowed speed
MARK 2 ANSWERS		✓ Turning right
		Normal driving
4414	You are entering an area of	✓ Not exceed the speed limit
	roadworks. There is a temporary speed limit displayed. You must:	Obey the limit except for overnight
CARS10.20	SUPPO HIMLI AISDIAVED AVIT WILST.	Accept the speed limit as advisable
	speed in it displayed. Tod must.	Oboutho limit only during ruch hour
CARS10.20	speed mint displayed. Fod must.	Obey the limit only during rush hour

Where may you overtake on a one- way street? Where may you overtake on a one- way street? Where may you overtake on a one- way street? Where may you overtake on a one- way street? Where may you overtake on a one- way street? Where may you overtake on a one- way street? Where may you overtake on a one- way street? Where may you overtake on a one- way street? Where may you overtake on a one- way street? Where may you overtake on a one- way street? Only on the right-hand side Overtaking is not allowed Only on the left- Drive into a passing place on your right Switch on your hazard warning lights Walt opposite a passing place on your right Speed up to get away from the following driver Walt opposite a passing place on your left Pull into a passing place on your right Walt opposite a passing place on your righ	4415 CARS10.21	You are approaching a busy junction. There are several lanes	✓ Continue in that lane Use clear arm signals to cut across
the wrong lane. You should: Where may you overtake on a one- way street? Where may you overtake on a one- way street? Where may you overtake on a one- way street? Only on the right-hand side Overtaking is not allowed Only on the left shand side Either on the left Only on the right or the left Drive into a passing place on your right Switch on your hazard warning lights Vou are on a road with passing place on your right Speed up to get away from the following driver Vou are on a road that is only wide enough for one vehicle. There is a car coming towards you. Which TWO of these would be correct? Walt opposite a passing place on your left Pull into a passing place on your right Walt opposite a passing place on your right Walt opposite a passing place on your right Walt opposite a passing place on your right Voul are on a road that is only wide enough for one vehicle. There is a car coming towards you. Which TWO of these would be correct? Walt opposite a passing place on your right Vall into a passing place on your right Vall into a passing place on your right Vall into a passing place on your right Vall opposite		with road markings. At the last	
the wrong lane. You should: Where may you overtake on a one- way street? Where may you overtake on a one- way street? Only on the right-hand side Only on the left-hand side Either on the right or the left Where may you overtake on a one- way street? Only on the right-hand side Either on the right or the left Where may you overtake on a one- way street? Vou are going along a single-track road with passing place only on the right. The driver behind wishes to overtake. You should: Wait opposite a passing place on your right Speed up to get away from the following driver Wait opposite a passing place on your left Pull into a passing place on your left Pull into a passing place on your right Wait opposite a passing place on your right Wait opposite a passing place on your right Wait opposite a passing place on your left Pull into a passing place on your right Wait opposite a passing place on your right Wait opposite a passing place on your right Pull into a passing place on your right Wait opposite a passing place on your right Wait opposite a passing place on your right Pull into a passing place on your right Wait opposite a passing place on your right Pull into a passing place on your right Wait opposite a passing place on your right Pull into a passing place on your right Wait opposite a passing place on your right Pull into a passing place on your right Wait opposite a passing place on your right Pull into a passing place on your right Wait opposite a passing place on your right Pull into a passing place on your right Wait opposite a passing place on your right Pull into a passing place on your right Wait opposite a passing place on your right Pull into a passing place on your right Pull into a passing place on your right Wait opposite a passing place on your right Pull into a passing place on your right Pull in		,	Force your way across
CARS10.22 Way street? Overtaking is not allowed Only on the left-hand side Either on the right or the left Drive into a passing place on your right Switch on your hazard warning lights Wait opposite a passing place on your right Speed up to get away from the following driver Wait opposite a passing place on your right Speed up to get away from the following driver Wait opposite a passing place on your right Speed up to get away from the following driver Wait opposite a passing place on your right Speed up to get away from the following driver Wait opposite a passing place on your right Speed up to get away from the following driver Wait opposite a passing place on your right Valid opposite a passing place on your right Wait opposite a passing place on your right Valid opposite apassing place on your right Valid opposite a passing place on your right Valid opposite apassing place on your right Valid op		the wrong lane. You should:	
CARS10.22 way street? Way street? Overtaking is not allowed Only on the left-hand side Either on the right or the left Drive into a passing place on your right Switch on your hazard warning lights Wait opposite a passing place on your right Speed up to get away from the following driver Wait opposite a passing place on your right Speed up to get away from the following driver Wait opposite a passing place on your right Speed up to get away from the following driver Wait opposite a passing place on your right Speed up to get away from the following driver Wait opposite a passing place on your right TWO of these would be correct? Wait opposite a passing place on your right Valid	1116	Whore may you evertake on a one	Only on the right hand side
Only on the left-hand side ✓ Either on the right or the left ✓ Switch on your hazard warning lights ✓ Wait opposite a passing place on your right ✓ Pull into a passing place on your right ✓ Pull into a passing place on your right ✓ Pull into a passing place on your right ✓ Pull into a passing place on your right ✓ Pull into a passing place on your right ✓ Pull into a passing place on your right ✓ Pull into a passing place on your right ✓ Pull into a passing place on your right ✓ Pull into a passing place on your right ✓ Pull into a passing place on your right ✓ Pull into a passing place on your right ✓ Pull into a passing place on your right ✓ Pull into a passing place on your right ✓ Pull into a passing place on your right ✓ Indicate left just after you pass the exit before the one you take Indicate left when approaching the roundabout Not indicate at any time ✓ Indicate left when approaching the roundabout Not indicate at any time			·
### Figure 1.25 of THE ROAD ### FIRES OF THE	07111010.22	way street.	
A417 CARS10.23 road with passing places only on the right. The driver behind wishes to overtake. You should: Wait opposite a passing place on your right Speed up to get away from the following driver Wait opposite a passing place on your left Speed up to get away from the following driver Wait opposite a passing place on your left Pull into a passing place on your left Pull into a passing place or your left Pull into a passing place or your left Pull into a passing place or your right Wait opposite a passing place or your left Pull into a passing place or your right Wait opposite a passing place or your left Pull into a passing place or your right Wait opposite a passing place or your left Pull into a passing place or your right Wait opposite a passing place or your left Pull into a passing place or your right Wait opposite a passing place or your left Pull into a passing place or your right Wait opposite a passing place or your left Pull into a passing place or your left Pull into a passing place or your right ✓ Wait opposite a passing place or your left Pull into a passing place or your left Pull into a passing place or your right ✓ Pull into a passing place or your left Pull			
CARS10.23 road with passing places only on the right. The driver behind wishes to overtake. You should: Switch on your hazard warning lights Wait opposite a passing place on your right Speed up to get away from the following driver Wait opposite a passing place on your left Pull into a passing place on your left Pull into a passing place on your right Wait opposite a passing place on your left Pull into a passing place on your right Pull into a passing place on your left Pull into a passing place on your right Wait opposite a passing place on your right Pull into a passing place on your right Pull into a passing place on your right Pull into a passing place on your right Wait opposite a passing place on your right Pull into a passing place on your right Wait opposite a passing place on your right Pull into a passing place on your right Wait opposite a passing place on your right Pull into a passing place on your right Wait opposite a passing place on your right Pull into a passing place on your right Wait opposite a passing place on your right Pull into a passing place on your right Wait opposite a passing place on your right Wait opposite a passing place on your right Pull into a passing place on your right Wait opposite a passing place on your right Pull into a passing place on your right Wait opposite a passing place on your right Pull into a passing place on your right Wait opposite a passing place on your right Wait opposite a passing place on your right Pull into a passing plac	MARK 1 ANSWER		
the right. The driver behind wishes to overtake. You should: Wait opposite a passing place on your right Speed up to get away from the following driver Wait opposite a passing place on your left Pull into a passing place on your right Wait opposite a passing place on your left Pull into a passing place on your right Pull i	4417	You are going along a single-track	Drive into a passing place on your right
RULES OF THE ROAD MARK 1 ANSWER You are on a road that is only wide enough for one vehicle. There is a car coming towards you. Which TWO of these would be correct? Wait opposite a passing place on your left Pull into a passing place on your right Wait opposite a passing place on your refit Pull into a passing place on your right Wait opposite a passing place on your refit Pull into a passing place on your right Pull into a passing place	CARS10.23		Switch on your hazard warning lights
MARK I ANSWER 4418 You are on a road that is only wide enough for one vehicle. There is a car coming towards you. Which TWO of these would be correct? 4419 TWO of these would be correct? 4419 Signals are normally given by CARS10.25 direction indicators and: **RULES OF THE ROAD** **RULES OF THE ROAD** **Wait opposite a passing place on your right **Yell into a passing place on your right **Pull into a passing late on your right **Pull into a passing late on your right **Pull into a pa	DI II E0 05 T: :-	ULES OF THE to overtake. You should:	
4418 You are on a road that is only wide enough for one vehicle. There is a car coming towards you. Which TWO of these would be correct? MARK 2 ANSWERS AUTURES OF THE ROAD When going straight ahead at a roundabout you should: Wait opposite a passing place on your left Pull into a passing place on your right ✓ Wait opposite a passing place on your removerse ✓ Under opposite a passing place on your remove			Speed up to get away from the following driver
CARS10.24 enough for one vehicle. There is a car coming towards you. Which TWO of these would be correct? Pull into a passing place if your vehicle is wider Force the other driver to reverse ✓ Wait opposite a passing place on your right ✓ Pull into a passing place on your right	MARK 1 ANSWER		
CARS10.24 enough for one vehicle. There is a car coming towards you. Which TWO of these would be correct? Wait opposite a passing place on your right ✓ Pull into a passing place on your right ✓ Interior lights Fog lights Fog lights Figure 1 Augustical Plant Plan	4418	You are on a road that is only wide	Wait opposite a passing place on your left
TWO of these would be correct? Wait opposite a passing place on your right Pull into a passing place on your right Wast opposite a passing place on your right Pull into a passing place on your right Pull into a passing place on your right Wast opposite a passing place on your right Pull into a passing place on your right Pull into a passing place on your right Wast opposite a passing place on your right Pull into a passing place on your right Pull into a passing place on your right Wast opposite a passing place on your right Pull into a passing place on your right Wast opposite a passing place on your right Pull into a passing place on your right Wast opposite a passing place on your right Pull into a passing place on your right Wast opposite a passing place on your right Pull into a passing place on your right Wast opposite a passing place on your right Wast opposite a passing place on your right Pull into a passing place on your right Wast opposite in the pull into a passing place on your right Wast opposite in the pull into a passing place on your right Wast opposite in the pull into a passing place on your right Wast opposite in the pull into a passing place on your right Wast opposite in the pull into a passing place on your right Wast opposite in the pull into a passing place on your right Wast opposite in the pull into a passing place on your right Interior lights Fog lights Indicate left just after you pass the exit before the one your take Indicate left just after you pass the exit before the one your take Indicate left just after you pass the exit before the one your take Indicate left just after you pass the exit before the one your take Indicate left just after you pass the exit before the one your take Indica	CARS10.24	car coming towards you. Which	
MARK 2 ANSWERS Signals are normally given by CARS10.25 direction indicators and: ### Pull into a passing place on your left Pull into a passing place on your right ### Pull into a passing place on your right ### Pull into a passing place on your right ### Pull into a passing place on your left ### Indicate left you pass the exit before the one you take ### Indicate left you pass the exit before the one you take ### Indicate left you pass the exit before the one you take ### Indicate left you pass the exit before the one you take ### Indicate left you pass the exit before the			Force the other driver to reverse
MARK 2 ANSWERS Signals are normally given by CARS10.25 direction indicators and: ### Brake lights Interior lights Fog lights Side lights When going straight ahead at a CARS10.26 roundabout you should: ### Indicate left just after you pass the exit before the one you take Indicate left when approaching the roundabout Indicate right when approaching the roundabout Not indicate at any time ###################################		TWO of these would be correct?	
4419 Signals are normally given by CARS10.25 direction indicators and: **RULES OF THE ROAD** **MARK 1 ANSWER** **MULES OF THE ROAD** **When going straight ahead at a roundabout you should: **RULES OF THE ROAD** **MARK 1 ANSWER** **Indicate left just after you pass the exit before the one you take **Indicate left when approaching the roundabout Indicate right when approaching the roundabout Not indicate at any time **MARK 1 ANSWER** **Mark 2 Answer Adifferent course than normal at roundabouts?* **Mark 2 Answer Adifferent course than normal at roundabouts?* **Mark 2 Answer Adifferent course than normal at roundabouts?* **Mark 2 Answer Answer Adifferent course than normal at roundabouts?* **Mark 2 Answer Answer Adifferent course than normal at roundabouts?* **Mark 2 Answer	MADIZ 2 ANICIA/EDC	RK 2 ANSWERS	
CARS10.25 direction indicators and: RULES OF THE ROAD MARK 1 ANSWER 4420 When going straight ahead at a CARS10.26 roundabout you should: RULES OF THE ROAD MARK 1 ANSWER Indicate left just after you pass the exit before the one you take Indicate left when approaching the roundabout Indicate right when approaching the roundabout Not indicate at any time 4421 Which vehicle might have to use a CARS10.27 different course than normal at roundabouts? RULES OF THE RULES OF THE Indicate left just after you pass the exit before the one you take Indicate left when approaching the roundabout Not indicate at any time Youn Sports car I ong vehicle	IVIARK 2 AINSVVERS		Pull into a passing place on your right
CARS10.25 direction indicators and: RULES OF THE ROAD MARK 1 ANSWER When going straight ahead at a CARS10.26 roundabout you should: RULES OF THE ROAD MARK 1 ANSWER Indicate left just after you pass the exit before the one you take Indicate left when approaching the roundabout Indicate right when approaching the roundabout Not indicate at any time 4421 Which vehicle might have to use a CARS10.27 different course than normal at roundabouts? RULES OF THE RULES OF THE Indicate left just after you pass the exit before the one you take Indicate left when approaching the roundabout Not indicate at any time Van Sports car Long vehicle	4419	Signals are normally given by	✓ Brake lights
Side lights Indicate left just after you pass the exit before the one you take Indicate left when approaching the roundabout Indicate right when approaching the roundabout Not indicate at any time Which vehicle might have to use a CARS10.27 different course than normal at roundabouts? RULES OF THE ROAD Which vehicle might have to use a CARS10.27 different course than normal at roundabouts? Indicate left when approaching the roundabout Not indicate at any time Sports car ✓ Long vehicle			
MARK 1 ANSWER When going straight ahead at a CARS10.26 roundabout you should: RULES OF THE ROAD MARK 1 ANSWER Which vehicle might have to use a CARS10.27 different course than normal at roundabouts? RULES OF THE Add to the proper to the one you take Indicate left just after you pass the exit before the one you take Indicate left when approaching the roundabout Indicate at any time Estate car Van Sports car ✓ Long vehicle			Fog lights
When going straight ahead at a roundabout you should: RULES OF THE ROAD MARK 1 ANSWER Which vehicle might have to use a CARS10.27 CARS10.27 Which vehicle might have to use a different course than normal at roundabouts? RULES OF THE Van Sports car ✓ Long vehicle			Side lights
CARS10.26 roundabout you should: RULES OF THE ROAD MARK 1 ANSWER Take Indicate left when approaching the roundabout Indicate right when approaching the roundabout Not indicate at any time Which vehicle might have to use a CARS10.27 different course than normal at roundabouts? RULES OF THE Take Indicate left when approaching the roundabout Not indicate at any time Estate car Van Sports car ✓ Long yehicle	MARK 1 ANSWER		
Indicate left when approaching the roundabout Indicate right when approaching the roundabout Not indicate at any time Which vehicle might have to use a CARS10.27 different course than normal at roundabouts? RULES OF THE Indicate left when approaching the roundabout Not indicate at any time Estate car Van Sports car ✓ Long vehicle			
RULES OF THE ROAD MARK 1 ANSWER Indicate right when approaching the roundabout Not indicate at any time 4421 Which vehicle might have to use a CARS10.27 different course than normal at roundabouts? RULES OF THE Indicate right when approaching the roundabout Not indicate at any time Van Van Sports car ✓ Long vehicle	5, 110 10.20 Touridabout you sho	,	
Not indicate at any time 4421 Which vehicle might have to use a CARS10.27 different course than normal at roundabouts? RULES OF THE Not indicate at any time Estate car Van Sports car ✓ Long vehicle			
CARS10.27 different course than normal at roundabouts? RULES OF THE Van Sports car ✓ Long vehicle			Not indicate at any time
CARS10.27 different course than normal at roundabouts? RULES OF THE Van Sports car ✓ Long vehicle			
roundabouts? Sports car ✓ Long vehicle		<u> </u>	
RULES OF THE ✓ Long vehicle	CARS10.27		
		roundabouts?	·
MARK 1 ANSWER			

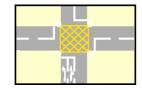
4422 CARS10.28	You are going straight ahead at a roundabout. How should you		Signal right on the approach and then left to leave the roundabout
RULES OF THE	signal?		Signal left on the approach to the roundabout and keep the signal on until you leave
ROAD			Signal left as you leave the roundabouts
MARK 1 ANSWER		√	Signal left just after you pass the exit before the one you will take
4423 CARS10.29	At a crossroads there are no signs or road markings. Two vehicles	✓	Neither vehicle Vehicles approaching from the right
0,11101012,	approach. Which has priority?		The vehicle on the widest road
RULES OF THE ROAD			The fastest vehicle
MARK 1 ANSWER			
4424	Who has priority at an unmarked		The driver on the wider road
CARS10.30	crossroads?	✓	No one
RULES OF THE			The driver who is going faster The driver of the larger vehicle
ROAD			The driver of the larger vehicle
MARK 1 ANSWER			
4425 CARS10.31	You are intending to turn right at a junction. An oncoming driver is also turning right. It will normally be safer to:	✓	Keep the other vehicle to your RIGHT and turn behind it (offside to offside)
			Hold back, wait for the other driver to turn first
RULES OF THE ROAD			Carry on and turn at the next junction instead
MARK 1 ANSWER			Keep the other vehicle to your LEFT and turn in front of it (nearside to nearside)
4426	The dual carriageway you are		Emerge slightly to show your intentions
CARS10.32	turning right onto has a narrow	✓	Wait until the road is clear in both directions
RULES OF THE	central reservation. You should:		Stop in the first lane so that other vehicles give way Proceed to central reservation and wait
ROAD MARK 1 ANSWER			Proceed to certifal reservation and wait
4427	While driving you intend to turn		Swing out wide just before turning
CARS10.33	left into a minor road. On the		Keep in the middle of the road
	approach you should:		Keep just left of the middle of the road
RULES OF THE ROAD		✓	Keep well to the left of the road
MARK 1 ANSWER			

4428 CARS10.34

RULES OF THE ROAD

MARK 1 ANSWER

You may only enter a box junction when:



You need to turn left

The traffic lights show green

✓ Your exit road is clear

There are less than two vehicles in front of you

4429 CARS10.35

RULES OF THE ROAD

MARK 1 ANSWER

Someone is waiting to cross at a zebra crossing. They are standing on the pavement. You should normally:

Ignore them as they are still on the pavement

Stop before you reach the zigzag lines and let them cross

✓ Stop, let them cross and wait patiently

Go on quickly before they step onto the crossing

4430 CARS10.36

RULES OF THE ROAD

MARK 1 ANSWER

You are on a busy main road and find that you are in a wrong direction. What should you do?

Make a 'three point' turn in the main road

Make a U-turn in the main road

Turn into a side road on the road on the right and reverse into the main road.

✓ Turn round in a side road

4431 CARS10.39

RULES OF THE ROAD

MARK 1 ANSWER

You are parked in a busy high street. What is the safest way to turn your vehicle around to go the opposite way?

✓ Find a quiet side road to turn round in

Do a U-turn

Get someone to stop the traffic

Drive into a side road and reverse into the main road

4432 CARS10.42

RULES OF THE ROAD

MARK 2 ANSWERS

Why is it important for you to maintain road position.

- So that you are on the correct side of the road before and

 ✓ after turning left or right at junctions and when approaching roundabouts
- So that you are always in the correct lane on a multi-lane road.

Staying in the lane of your choice as long as you are driving within the speed limit.

So that nobody can overtake you if they are speeding.

4433 CARS10.43

RULES OF THE ROAD

MARK 1 ANSWER

What lights should you use and why, when going through a tunnel?

No lights are necessary as tunnels have their own lighting.

Dipped-beam to help you see and also be clearly seen by others.

Hazard warning lights so nobody drives too near.

Main-beam to see clearly where you are going.

On the outside lane if the vehicle in front of you on the inner 4434 When can you overtake in a tunnel? lane is not going fast enough. CARS10.44 On the inside lane if the vehicle in front of me on the outside **RULES OF THE** lane is not going fast enough. ROAD Never under normal circumstances as overtaking in tunnels is MARK 2 ANSWERS prohibited. If a broken down vehicle or other static hazard is obstructing the lane you are driving in, after having checked and signaled correctly What are the maximum national 4435 40kph and 70kph CARS10.45 speed limits for cars and 50kph and 80kph motorcycles in built-up areas and 30kph and 60kph **RULES OF THE** elsewhere? 45kph and 100kph ROAD MARK 1 ANSWER You MUST obey signs giving orders. 4436 Blue rectangles These signs are mostly in: CARS11.1 Red triangles Green rectangles **ROAD AND** Red circles TRAFFIC SIGNS MARK 1 ANSWER 4437 At a mini-roundabout you should: Give way to traffic from the right CARS11.25 Stop even when clear Give way to traffic from the other way **ROAD AND** Give way to traffic from the left TRAFFIC SIGNS MARK 1 ANSWER 4438 What does a circular traffic sign Give motorway information with a blue background do? CARS11.27 Give directions to a car park Give warning of a motorway ahead ROAD AND Give an instruction TRAFFIC SIGNS MARK 1 ANSWER



4440 CARS11.29

ROAD AND TRAFFIC SIGNS

MARK 1 ANSWER

What does a sign with a brown background show?



Tourist directions

Minor routes

Motorway routes

Primary roads

4441 CARS11.30

ROAD AND TRAFFIC SIGNS

MARK 1 ANSWER

What are triangular signs for?



\checkmark	To give warnings
	To give directions
	To give order
	To give information

4442 CARS11.34

ROAD AND TRAFFIC SIGNS

MARK 4 ANSWERS

Which FOUR of these would be indicated by a triangular road sign?



	Ahead only
✓	Children crossing
✓	T-junction
✓	Road narrows
✓	Tunnel ahead

4443 CARS11.55

ROAD AND TRAFFIC SIGNS

MARK 1 ANSWER

You are approaching a red traffic light. The signal will change from red to:



✓ Red and amber then green

Green and amber then green

Amber then green

Minimum speed

Green then amber

4444 CARS11.56

ROAD AND TRAFFIC SIGNS

MARK 1 ANSWER

A red traffic light means:



Proceed with caution

Stop if you are able to brake safely

✓ You must stop and wait behind the stop line You should stop unless turning left

4445 CARS11.57

ROAD AND TRAFFIC SIGNS

MARK 1 ANSWER

At traffic lights amber on its own means:



Go if no pedestrians are crossing

Go if the way is clear

Prepare to go

✓ Prepare to stop at the stop line


4446

CARS11.58

ROAD AND TRAFFIC SIGNS

MARK 1 ANSWER

A red traffic light means:



✓ You must stop behind the white stop line

You must slow down and prepare to stop if traffic has started to cross

You may turn left if it is safe to do so

You may drive straight on if there is no other traffic

ROAD AND TRAFFIC SIGNS

MARK 1 ANSWER

You are approaching traffic lights. Red and amber are showing. This means: The lights are about to change to red

There is a fault with the lights - take care

✓ Wait for the green light before you pass the lights

Pass the lights if the road is clear

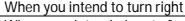


4448 CARS11.60

ROAD AND TRAFFIC SIGNS

MARK 1 ANSWER

You are at a junction controlled by traffic lights. When should you NOT proceed at green?



✓ When your intended route from the junction is blocked

When you think the lights may be about to change

When pedestrians are waiting to cross

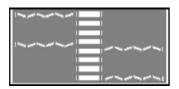


4449 CARS11.61

ROAD AND TRAFFIC SIGNS

MARK 1 ANSWER

What do these zigzag lines at pedestrian crossings mean?



✓ No parking at any time

Sounding of horns is not allowed

Slow down to 20kph

Parking allowed only for a short time

4450 CARS11.66

ROAD AND TRAFFIC SIGNS

MARK 1 ANSWER

You are to turn right in busy traffic. How would you confirm your intention safely?

Position over the centre line at an angle

✓ Give an arm signal as well as an indicator signal

Flash your headlamp

Sound the horn

4451 CARS11.67

ROAD AND TRAFFIC SIGNS

MARK 1 ANSWER

You want to turn right at a junction but you think that your indicators cannot be seen clearly. What should you do?

Keep well over to the right

Stay in the left-hand lane

Get out and check if your indicators can be seen

✓ Give an arm signal as well as an indicator signal

4453

CARS11.69

ROAD AND TRAFFIC SIGNS

MARK 1 ANSWER

Why should you make sure that you have cancelled your indicators after turning?

To avoid damage to the indicator relay

✓ To avoid misleading other road users

To avoid dazzling other road users

To avoid flattening the battery

ROAD AND TRAFFIC SIGNS

MARK 1 ANSWER

You are waiting at a T-junction. A vehicle is coming from the right with the left signalflashing. What should you do?

	Move out slowly
✓	Wait until the vehicle starts to turn in
	Pull out before the vehicle reaches the junction
	Move out and accelerate hard



Which THREE of the following do

you need before you can drive

legally?

4455 CARS11.73 ROAD AND TRAFFIC SIGNS MARK 1 ANSWER	What is the maximum speed limit in a built up area unless indicated otherwise?	60kph 40kph ✓ 50kph 30 kph
4456 CARS12.1 DOCUMENTS MARK 1 ANSWER	To supervise a learner driver you must:	 ✓ Have held a full licence for at least 5 years Hold an advanced driving certificate Be an approved driving instructor Be at least 23
4457 CARS12.2 DOCUMENTS MARK 3 ANSWERS	For which THREE of these must you show your motor insurance certificate?	 ✓ When you are taxing your vehicle ✓ When a police officer asks you for it When having a VRT inspection ✓ When buying or selling a vehicle
4458 CARS12.3 DOCUMENTS MARK 1 ANSWER	Before driving anyone else's motor vehicle you should make sure that:	The owner has left the insurance documents in the vehicle Your own vehicle has insurance cover ✓ The vehicle is also insured for your use The vehicle owner has third party insurance cover
4459 CARS12.4 DOCUMENTS MARK 1 ANSWER	What is the legal minimum insurance cover you must have to drive on public roads?	Personal injury cover Fully comprehensive Third party fire and theft ✓ Third party only

Proper insurance cover

A valid signed driving licence

A valid road tax disc displayed on your vehicle

A vehicle handbook

Proof of your identity

Breakdown cover

Version 4

4460

CARS12.7

DOCUMENTS

MARK 3 ANSWERS

4461 CARS12.8	Which TWO pieces of information	✓	Make of the vehicle
UAKS12.8	are found on a vehicle registration document?		Registered owner Type of insurance cover
DOCUMENTS	document:		Date of the VRT
MARK 2 ANSWERS			Service history details
IVIAIN 2 AND VICIO			on vise mistery details
4462	What is the maximum number of		4 points a year over a 3 year period.
CARS12.9	penalty points that will	✓	12 points at any time during a 3 year period.
DOOLIN AENTO	automatically disqualify a driver		18 points over a two year period.
DOCUMENTS	who holds a probationary driving licence?		10 points during any one year period.
MARK 1 ANSWER	ncence?		15 points over a five 5 year period.
4463	Apart from complying with any		Simply re-sit and pass the test of skills and behaviour.
CARS12.10	punishment according to law what		Re-apply as for a new driver after expiry of disqualification
	will a disqualified driver have to do		period and must re-sit and pass the theory test
DOCUMENTS	to obtain a driving licence?		Pay any outstanding fines submit a new licence application
MARK 1 ANSWER		\checkmark	after expiry of disqualification period and re-sit and pass both
			the theory and practical tests
			Wait for any disqualification period to pass and apply for a
			duplicate driving licence.
4464	Who is responsible for ensuring		Nobody in particular.
CARS12.11	that a vehicle is fully road worthy		Your mechanic.
DOCUMENTS	when driven on a public road?		The VRT tester.
MARK 1 ANSWER		✓	You the driver.
4465	At the scene of an accident you	✓	Not put yourself at risk
CARS13.1	should:		Leave vehicle engines switched on
ACCIDENTS			Pull everybody out of their vehicles
MARK 1 ANSWER			Go to those casualties who are screaming
4466	You are the first to arrive at the	✓	Warn other traffic
	scene of an accident. Which FOUR	✓	Call the emergency services
CARS13.2		\checkmark	Move uninjured people away from the vehicle(s)
	of these should you do?		
	of these should you do?	✓	Switch off the vehicle engine(s)
ACCIDENTS	of these should you do?		Leave as soon as another motorist arrives
ACCIDENTS	of these should you do?		<u> </u>
ACCIDENTS MARK 4 ANSWERS	·		Leave as soon as another motorist arrives Offer casualties something to drink
ACCIDENTS MARK 4 ANSWERS 4467	of these should you do? You are the first person to arrive at an accident where people are badly		Leave as soon as another motorist arrives
CARS13.2 ACCIDENTS MARK 4 ANSWERS 4467 CARS13.3	You are the first person to arrive at		Leave as soon as another motorist arrives Offer casualties something to drink Move the people who are injured clear of their vehicles
ACCIDENTS MARK 4 ANSWERS 4467	You are the first person to arrive at an accident where people are badly	✓ 	Leave as soon as another motorist arrives Offer casualties something to drink Move the people who are injured clear of their vehicles Try and get people who are injured to drink something

4468 CARS13.4	You arrive at the scene of a motorcycle accident. The rider is	✓	Only when it is essential
			Always unless they are in shock
ACCIDENTS	injured. When should the helmet be removed?		Only when the motorcyclist asks
	be removed?		Always straight away
Mark 1 answer			
4469	You arrive at a serious motorcycle	✓	Check the casualty's breathing
CARS13.5	accident. The motorcyclist is	✓	Try to stop any bleeding
ACCIDENTS	unconscious and bleeding. Your		Sweep up any loose debris
ACCIDENTS	main priorities should be to:		Take the numbers of the vehicles involved
MARK 3 ANSWERS		√	Check that the airway is clear
			Make a list of witnesses
4470	You arrive at an accident. A	✓	Breathing
CARS13.6	motorcyclist is unconscious. Your		Bruising
ACCIDENTS	FIRST priority is the casualty's		Broken bones
MODIDEN13			Bleeding
MARK 1 ANSWER			
4471	At an accident a casualty is		Broken bones
CARS13.7	unconscious. Which THREE of the	√	Airway
	following should you check		Shock
ACCIDENTS	urgently?	✓	Circulation
MARK 3 ANSWERS		✓	Breathing
4472	In first aid what does ABC stand	√	Circulation
CARS13.8	for?	'	Airway
0711010.0	101.		Bleeding
ACCIDENTS			Alert
MARK 3 ANSWERS		√	Breathing
IVII UUT OT U OVVETO			Conscious
4473	At an accident someone is	✓	Make sure they are breathing
CARS13.9	unconscious. Your main priorities	✓	Check that the airway is clear
	should be to:	✓	Stop any heavy bleeding
ACCIDENTS			Count the number of vehicles involved
MARK 3 ANSWERS			Take the names of witnesses
			Sweep up the broken glass
4474	There has been an accident. The	√	Not leave the driver alone
CARS13.11	driver is suffering from shock. You	√	Reassure the driver
	should:		Ask who caused the accident
		-	Offer the driver a cigarette
ACCIDENTS			Office the driver a digurette

4475 CARS13.12 ACCIDENTS MARK 3 ANSWERS	You are at the scene of an accident. Someone is suffering from shock. You should:	Loosen any t Keep them v	a warm drink
4476 CARS13.13 ACCIDENTS MARK 1 ANSWER	You arrive at the scene of a motorcycle accident. No other vehicle is involved. The rider is unconscious lying in the middle of the road. The first thing you should do is:	Warn other t	
4477 CARS13.14 ACCIDENTS MARK 1 ANSWER	At an accident a small child is not breathing. When giving a mouth to mouth you should breathe	Rapidly Gently Heavily Sharply	
4478 CARS13.15 ACCIDENTS MARK 3 ANSWERS	To start mouth to mouth on a casualty you should:	Tilt their hea	ns across their chest way
4479 CARS13.16 ACCIDENTS MARK 2 ANSWERS	You arrive at the scene of an accident and a casualty is suffering from severe burns. You should:	Reassure cas Lay the casua	thing sticking to burns sualties constantly alty down urn thoroughly with cold water
4480 CARS13.17 ACCIDENTS MARK 1 ANSWER	You arrive at an accident where someone is suffering from severe burns. You should:	Burst any bli Apply lotions	thing stuck to the burns isters s to the injury urns with cold water
4481 CARS13.18 ACCIDENTS MARK 2 ANSWERS	You arrive at the scene of an accident. A pedestrian has a severe bleeding wound on the leg although it is not broken. What should you do?	Raise the leg Apply firm p Keep both le	a warm drink g to lessen bleeding ressure to the wound to stop bleeding egs flat on the ground und to stop bleeding

4482	You arrive at a scene of an		Get them a drink
CARS13.19	accident. A passenger is bleeding		Dab the wound
ACCIDENTS	badly from an arm wound. What should you do?		Apply pressure over the wound and keep the arm down
	should you do?	✓	Apply pressure over the wound and raise the arm
MARK 1 ANSWER			
4483	At an accident a casualty is		Bystanders will help you to
CARS13.20	unconscious but still breathing. You		Bystanders advise you to
ACCIDENTS	should only move the person if :		There is further danger to the casualty An ambulance is on its way
MARK 1 ANSWER			All ambulance is offits way
4484	At an accident you suspect that a		Offer them a cigarette
CARS13.21	casualty has back injuries. The area is safe. You should:	√	Not move them at all
ACCIDENTS	is sale. Tou should:		Raise their legs Offer them a drink
			OHEI LIEHIA UHIK
MARK 1 ANSWER			
4485	The police may ask you to produce	✓	Driving licence
CARS13.25	which three of these documents	✓	Vehicle registration document (log book)
A COUDENITO	following an accident?		Road tax disc
ACCIDENTS			VRT test certificate
MARK 3 ANSWERS		<u>√</u>	Insurance certificate
4486	On the dual carriageway the hard		To check a road atlas
CARS13.28	shoulder should be used	√	When an emergency arises
			For a short rest when tired
ACCIDENTS			To answer a mobile phone
MARK 1 ANSWER			
4487	Overloading your vehicle can	✓	Handling
CARS14.1	seriously affect the :	√	Steering
VELUCIELOADING			Journey time
VEHICLE LOADING			Battery life
MARK 2 ANSWERS			Gearbox
4488	Who is responsible for making sure	✓	The driver of the vehicle
CARS14.2	that a vehicle is not overloaded?		The owner of the vehicle
			The person who loaded the vehicle
VEHICLE LOADING			The owner of the items being carried

4489 CARS10.2

RULES OF THE ROAD

MARK 1 ANSWER

What is the meaning of this sign?



No entry to vehicular traffic

No waiting on the carriageway

✓ National speed limit applies

Local speed limit applies

4490 CARS10.5

RULES OF THE ROAD

MARK 1 ANSWER

You see this sign ahead of you. It means:



The minimum speed limit ahead is 30 kph

You are leaving the 30 kph speed limit area

Start to slow down to 30 kph after passing it

✓ Do not exceed 30 kph after passing it

4491 CARS10.6

RULES OF THE ROAD

MARK 1 ANSWER

What does a speed limit sign like this mean?



The speed shown allows for various road and weather conditions

The speed shown is the advised maximum

It is safe to drive at the speed shown

✓ You must not exceed the speed shown

4492 CARS10.16

RULES OF THE ROAD

MARK 1 ANSWER

What is the meaning of this sign?



School crossing patrol

✓ Waiting restrictions

National speed limit

No entry

4493 CARS11.2

ROAD AND TRAFFIC SIGNS


MARK 1 ANSWER

Traffic signs giving orders are generally which shape?









ROAD AND TRAFFIC SIGNS

MARK 1 ANSWER

Which type of sign tells you NOT to do something?











4495 CARS11.4

ROAD AND TRAFFIC SIGNS

MARK 1 ANSWER

What does this sign mean?



✓ Maximum speed limit with traffic calming measures

Only 20 cars allowed at any one time

Parking area for 20 cars only

Minimum speed limit with traffic calming measures

4496 CARS11.5

ROAD AND TRAFFIC SIGNS

MARK 1 ANSWER

Which sign means no motor vehicles are allowed?









ROAD AND TRAFFIC SIGNS

MARK 1 ANSWER

Which of these signs means no motor vehicles?









4498 CARS11.7

ROAD AND TRAFFIC SIGNS

MARK 1 ANSWER

What does this sign mean?



Minimum speed limit 30kph

No vehicles over 30 tonnes

New speed limit 20 kph

✓ End of 20kph zone

4499 CARS11.8

ROAD AND TRAFFIC SIGNS

MARK 1 ANSWER

What does this sign mean?



No motor vehicles

Cars and motorcycles only Clearway (no stopping)

No overtaking

4500 CARS11.9

ROAD AND TRAFFIC SIGNS

MARK 1 ANSWER

What does this sign mean?



No through road

No road markings

No parking

✓ No entry

4501 CARS11.10

ROAD AND TRAFFIC SIGNS

MARK 1 ANSWER

What does this sign mean?



No traffic from the right

Road on the right closed

Bend on the right

✓ No right turn

4502

ROAD AND

CARS11.11


TRAFFIC SIGNS MARK 1 ANSWER

Which sign means 'no entry'?









4503 CARS11.12

ROAD AND TRAFFIC SIGNS

MARK 1 ANSWER

What does this sign mean?



Two-way traffic

No motor vehicles

You have priority

No overtaking

4504 CARS11.13

ROAD AND TRAFFIC SIGNS

MARK 1 ANSWER

What does this sign mean?



Form two lanes

Give way to oncoming traffic

Do not overtake

Keep in one lane

4505 CARS11.14

ROAD AND TRAFFIC SIGNS

MARK 1 ANSWER

What does this sign mean?



Waiting restrictions apply

Clearway (no stopping)

National speed limit applies

Waiting permitted

Which sign means 'no stopping'?

ROAD AND TRAFFIC SIGNS

MARK 1 ANSWER











4507 CARS11.16

ROAD AND TRAFFIC SIGNS

MARK 1 ANSWER

What does this sign mean?



Roundabout

No entry

✓ No stopping

Crossroads

4508 CARS11.17

ROAD AND TRAFFIC SIGNS

MARK 1 ANSWER

You see this sign ahead. It means:



National speed limit applies

No entry

✓ No stopping

Waiting restrictions apply

4509 CARS11.18

ROAD AND TRAFFIC SIGNS

MARK 1 ANSWER

What does this traffic sign mean?



No overtaking allowed

One-way traffic only

Two way traffic

✓ Give priority to oncoming traffic

ROAD AND TRAFFIC SIGNS

MARK 1 ANSWER

What is the meaning of this traffic sign?



Bus lane ahead

Give priority to vehicles coming towards you

✓ You have priority over vehicles coming towards you

End of two-way road

4511 CARS11.20

ROAD AND TRAFFIC SIGNS

MARK 1 ANSWER

Which sign means 'traffic has priority over oncoming vehicles'?











4512 CARS11.21

ROAD AND TRAFFIC SIGNS

MARK 1 ANSWER

What MUST you do when you see this sign?



Stop ONLY if a red light is showing

Stop ONLY if children are waiting to cross

Stop ONLY if traffic is approaching

✓ Stop even if the road is clear

4513 CARS11.22

ROAD AND TRAFFIC SIGNS

MARK 1 ANSWER

What does this sign mean?



Two-way traffic ahead

You are entering a one-way street

No overtaking

✓ You have priority over vehicles from the opposite direction

What shape is a STOP sign at a junction?


ROAD AND TRAFFIC SIGNS

MARK 1 ANSWER










4515 CARS11.24


Which shape is used for GIVE WAY sign?


ROAD AND TRAFFIC SIGNS

MARK 1 ANSWER









ROAD AND TRAFFIC SIGNS

MARK 1 ANSWER

What does this sign mean?



Give way to oncoming vehicles

Turn off at the next available junction

Approaching traffic passes you on both sides

✓ Pass either side to get to the same destination

4517 CARS11.31

ROAD AND TRAFFIC SIGNS

MARK 1 ANSWER

What does this sign means?



Give way

✓ T-junction

No through road

Turn left ahead

4518 CARS11.32

ROAD AND TRAFFIC SIGNS

MARK 1 ANSWER

What does this sign mean?



✓ Crossroads

Ahead only

Level crossing without gate

Level crossing with gate

4519 CARS11.33

ROAD AND TRAFFIC SIGNS

MARK 1 ANSWER

What does this sign mean?



Ring road

Mini-roundabout

No vehicles

✓ Roundabout

4520 CARS11.35

ROAD AND TRAFFIC SIGNS

MARK 1 ANSWER

Which sign means that pedestrians may be walking together along the road?











ROAD AND TRAFFIC SIGNS

MARK 1 ANSWER

Which of these signs warn you of a pedestrian crossing?











4522 CARS11.37

ROAD AND TRAFFIC SIGNS

MARK 1 ANSWER

What does this sign mean?



No footpath ahead

School crossing ahead

✓ Pedestrian crossing ahead

Pedestrians only ahead

4523 CARS11.38

ROAD AND TRAFFIC SIGNS

MARK 1 ANSWER

What does this sign mean?



School crossing patrol

Pedestrian zone - no vehicles

No pedestrians allowed

✓ Pedestrian crossing ahead

Which of these signs means there is a double bend ahead?



ROAD AND TRAFFIC SIGNS

MARK 1 ANSWER







4525 CARS11.40

ROAD AND TRAFFIC SIGNS

MARK 1 ANSWER

What does this sign mean?



Humpback bridge

✓ Humps in the road

Exiting tunnels

Entrance to tunnel

4526 CARS11.41

ROAD AND TRAFFIC SIGNS

MARK 1 ANSWER

What does this sign mean?



Low bridge ahead
Tunnel ahead

Accident black spot ahead Ancient monument ahead

ROAD AND TRAFFIC SIGNS

MARK 1 ANSWER

Which of these signs means the end of a dual carriageway?











4528 CARS11.43

ROAD AND TRAFFIC SIGNS

MARK 1 ANSWER

What does this sign mean?



✓ End of dual carriageway

End of narrow bridge

Road narrows

Tall bridge

4529 CARS11.44

ROAD AND TRAFFIC SIGNS

MARK 1 ANSWER

What does this sign mean?



Two-way traffic ahead across a one-way street

Motorway contra flow system ahead

✓ Two-way traffic straight ahead

Traffic approaching you has priority

4530 CARS11.45

ROAD AND TRAFFIC SIGNS

MARK 1 ANSWER

What does this traffic sign mean?



Slippery road ahead

Service area ahead

✓ Danger ahead

Tyres liable to punctures ahead

ROAD AND TRAFFIC SIGNS

MARK 1 ANSWER

You are about to overtake when you see this sign. You should:



Switch your headlights on before overtaking

Move to the right to get a better view

Overtake the other driver as quickly as possible

✓ Hold back until you can see clearly ahead

4532 CARS11.47

ROAD AND TRAFFIC SIGNS

MARK 1 ANSWER

What does this sign mean?



Steep hill upwards

✓ Steep hill downwards

Uneven road

Adverse camber

4533 CARS11.48

ROAD AND TRAFFIC SIGNS

MARK 1 ANSWER

What does this sign mean?



Quayside or river bank

Road liable to flooding

Slippery road

Steep hill downwards

4534 CARS11.49

ROAD AND TRAFFIC SIGNS

MARK 1 ANSWER

What does this sign mean?



Turn left for ferry terminal

✓ No through road on the left

No entry for traffic turning left

Turn left for parking area

4535 CARS11.50

ROAD AND TRAFFIC SIGNS

MARK 1 ANSWER

What does this sign mean?



Toilet ahead

Telephone box ahead

T-junction

✓ No through road


Which sign means 'no through road'?

ROAD AND TRAFFIC SIGNS

MARK 1 ANSWER







4537 CARS11.52

ROAD AND TRAFFIC SIGNS

MARK 1 ANSWER

Which of the following signs informs you that you are coming to a No Through Road?







4538 CARS11.53

ROAD AND TRAFFIC SIGNS

MARK 1 ANSWER

What does this sign mean?



The right-hand lane ahead is narrow

Right hand lane for turning right Right-hand lane for buses only

✓ The right-hand lane ahead is closed

ROAD AND TRAFFIC SIGNS

MARK 1 ANSWER

You see this traffic light ahead. Which light(s) will come on next?



✓	Red alone	
	Green alone	
	Green and amber together	
	Red and amber together	

4540 CARS11.62

ROAD AND TRAFFIC SIGNS

MARK 1 ANSWER

This marking appears on the road just before a



	No through road sign
✓	Give way sign
	Stop sign
	No entry sign

4541 CARS11.63

ROAD AND TRAFFIC SIGNS

MARK 1 ANSWER

You see this line across the road at the entrance to a roundabout. What does it mean?



✓	Give way to traffic from the right
	Stop at the line
	You have right of way
	Traffic from the left has right of way

4542 CARS11.64

ROAD AND TRAFFIC SIGNS

MARK 1 ANSWER

The driver of the car in front is giving this signal. What does it mean?



The driver wishes to overtake The driver intends to turn right The driver is slowing down

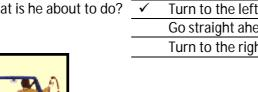
The drivers intends to turn left

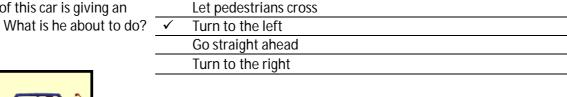
4543 CARS11.65

ROAD AND TRAFFIC SIGNS

MARK 1 ANSWER

The driver of this car is giving an arm signal. What is he about to do?





Which of these signs means that the national speed limit applies?

ROAD AND TRAFFIC SIGNS

MARK 1 ANSWER









4545 CARS11.72

ROAD AND TRAFFIC SIGNS

MARK 1 ANSWER

Which of the following describe these road markings?



Hatched traffic stream separator warning lines that may be used for overtaking as long as no traffic is coming from the opposite direction

Central reservation and can be used for overtaking if no traffic is coming from the opposite direction.

Hatching bordered by continuous solid white lines intended to separate two opposing streams of traffic which lines must not be crossed or entered into except in an emergency or when directed to do so by the police

4547 CARS1.16

ALERTNESS

MARK 1 ANSWER

The white arrow in the diagram means that you should not plan to:



Turn left

Turn right

✓ Overtake

Slow down

4548 CARS1.17

ALERTNESS

MARK 1 ANSWER

The road marking in the diagram warns:



Drivers that it is safe to overtake

Overtaking drivers there is a bend to the left

✓ Overtaking drivers to move back to the left

Drivers to use the hard shoulder

4549 You see this sign ahead. You should Bend sharply to the right CARS5.1 expect the road to: Go steeply downhill Bend sharply to the left HAZARD Steep hill upwards **AWARENESS** MARK 1 ANSWER 4551 Objects or articles hanging from Distract your attention CARS1.4 your interior mirror may: Help your concentration Restrict your view **ALERTNESS** Improve your driving MARK 2 ANSWERS 4552 When driving you are most likely to Listen to very loud music lose concentration if you: CARS1.5 Use a mobile phone Look at the door mirrors **ALERTNESS** Switch on the heated rear window MARK 2 ANSWERS 4553 When driving which four are most Looking at a map CARS_{1.6} likely to cause you to lose Tuning your car radio concentration Talking into a microphone **ALERTNESS** Using a mobile phone Using the demisters MARK 4 ANSWERS Checking the mirrors 4554 You are driving on a wet road and Give an arm signal you have to stop your vehicle in an CARS1.8 Keep both hands on the wheel emergency. You should: Select reverse gear **ALERTNESS** Apply the handbrake and footbrake together MARK 1 ANSWER 4555 Which of the following may cause Putting in a cassette tape/CD CARS1.11 distraction on a long journey? Using a mobile phone Arguing with a passenger **ALERTNESS** Loud music Pulling up to tune the radio MARK 4 ANSWERS Stopping regularly to rest 4556 You want to use a mobile phone After stopping in a suitable place CARS1.20 whilst driving the car. You should If you feel your driving will be unaffected only use the phone: If you are driving on a motorway **ALERTNESS** When driving on a quiet minor roads MARK 1 ANSWER

4557 CARS1.22	What is the safest way to use a mobile phone in a car?	√	Direct your call through the operator Find a suitable place to stop
	•		Drive slowly on a quiet road
ALERTNESS			Use hands-free equipment
MARK 1 ANSWER			
4558	You are driving on a clear night.		Fog lights
CARS2.13	There is a steady stream of		Sidelights
ATTITUDE	oncoming cars. The national speed	√	Dipped headlights
	limit applies. Which lights should you use?		Full beam headlight
Mark 1 answer	you use:		
4559	You are waiting in a traffic queue at	✓	Apply the handbrake only
CARS2.21	night. To avoid dazzling the drivers		Use both the handbrake and footbrake
ATTITLISE	behind you should:		Switch off your headlights
ATTITUDE			Apply the footbrake only
MARK 1 ANSWER			
4560	You are driving a slow-moving car		Give a left signal when it is safe for vehicles to overtake you
CARS2.27	on a narrow winding road. You		Wave following vehicles past you if you think they can
	should:		overtake quickly
ATTITUDE		✓	Pull in safely when you can to let following vehicles overtake
MARK 1 ANSWER			Keep well out to stop vehicles overtaking dangerously
4561	You are driving a slow-moving car		Stop immediately and wave it on
CARS2.28	on a narrow road. When traffic		Put your hazard warning lights on
	wishes to overtake you should:		Take no action
ATTITUDE		✓	Pull in safely as soon as you can do so
MARK 1 ANSWER			
4562	You are driving a slow-moving car		Keep left and hold your speed
CARS2.29	on a narrow winding road. In order	√	Pull in safely when you can
	to let other vehicles overtake, you		Show a left turn signal
ATTITUDE	should:		Wave to them to pass
MARK 1 ANSWER			
4563	Which of the following are at	✓	Motorcycles
CARS2.40	greatest risk from other road		Busy bus drivers
	users?		Learner car drivers
ATTITUDE			Lorry drivers
MARK 1 ANSWER			

4564	Which FOUR of these MUST be in		Tempreture gauge
CARS3.2	good working order for your car to	✓	Indicators
OAFETY AND VOLE	be safe and roadworthy?	✓	Brakes
SAFETY AND YOUR VEHICLE		✓	Exhaust system
			Oil warning light
MARK 4 ANSWERS			Lights
4565	New petrol-engined cars have to		Allow the exhaust system to be recycled
CARS3.3	be fitted with catalytic converters.		Prolong the life of the exhaust system
CAFETY AND VOLID	The reason for this is to:		Control exhaust noise levels
SAFETY AND YOUR VEHICLE		√	Reduce harmful exhaust emissions
MARK 1 ANSWER			
4566	What can cause heavy or difficult		Over-inflated tyres
CARS3.5	steering?		Badly worn brakes
	Č		Driving on mud
SAFETY AND YOUR VEHICLE		✓	Under-inflated tyres
MARK 1 ANSWER			
4567	Your car is fitted with power assisted steering. This will make the steering seem:	✓	Lighter
CARS3.6			Noisier
SAFETY AND YOUR VEHICLE			Quieter Heavier
MARK 1 ANSWER			
4568	A police officer orders you to stop		Whoever issued the VRT certificate
CARS3.10	and finds you have a faulty tyre.		Whoever services the car
	Who is responsible for the tyre?	\checkmark	You the driver
SAFETY AND YOUR VEHICLE			The previous owner
MARK 1 ANSWER			
4569	The legal minimum depth of tread		4mm
CARS3.11	for car tyres over three quarters of	✓	1.6mm
SAFETY AND YOUR	its breadth is:		2.5mm
VEHICLE			1mm
MARK 1 ANSWER			
4570	Excessive or uneven wear in one or		Exhaust system
CARS3.12	more tyres can be caused by faults	√	Suspension
SAFETY AND YOUR VEHICLE	in the:		Braking system Gearbox
MARK 2 ANSWERS			

4571	There is vibration on your steering		Engine oil level is correct
CARS3.13	wheel as you drive at certain	✓	Wheels are secure
SAFETY AND YOUR	speeds. You should check that the:		Exhaust is not loose
VEHICLE			Doors are closed
MARK 2 ANSWERS			Wheels are balanced
4572	Your vehicle pulls to one side when		Use your handbrake at the same time
CARS3.14	braking heavily. You should:	\checkmark	Have the fault checked by a competent mechanic as soon as possible
SAFETY AND YOUR			Pump the pedal when braking and steer in opposite direction
VEHICLE			Change the tyres around
MARK 1 ANSWER			
4E72	The main cause of brake nodal fade	· · ·	The brakes everbeating
4573 CARS3.15	The main cause of brake pedal fade is:		The brakes overheating The brakes out of adjustment
o, 1100, 10	10.		Oil in the brakes
SAFETY AND YOUR			Air in brake fluid
VEHICLE MARK 1 ANSWER			
4574	Variation to the second section to the section to the second section to the section to the second section to the second section to the		
4574 CARS3.16	Your anti-lock brakes warning light stays on. You should:		Check that the handbrake is released Check the footbrake free play
CAN33. 10	stays on. Tou should.	-	Check the brake fluid
SAFETY AND YOUR VEHICLE		√	Have the brakes checked immediately
MARK 1 ANSWER			
4575	When may you use hazard lights?		When you are being towed
CARS3.19	3 3	-	To park on double yellows lines
			To park alongside another car
SAFETY AND YOUR VEHICLE		✓	When you have broken down in traffic
MARK 1 ANSWER			
4576	Hazard lights should be used when	_ ✓	Broken down and causing an obstruction
CARS3.20	vehicles are:		Reversing into a side road
SAFETY AND YOUR			Being towed along a road
VEHICLE			Faulty and moving slowly
MARK 1 ANSWER			
4577	A properly adjusted head rest will:		Help you to maintain your driving position
CARS3.21		✓	Help you to avoid neck injury
SAFETY AND YOUR			Help you to relax Make you more comfortable
VEHICLE			wake you more comortable
MARK 1 ANSWER			

4578	What will reduce the risk of neck		A collapsible steering wheel	
CARS3.22	injury resulting from a car collision?		Anti-lock brakes	
SAFETY AND YOUR		<u>√</u>	An air-sprung seat A properly adjusted head restraint	
VEHICLE			p. opo	
MARK 1 ANSWER				
4579	To reduce harming the	✓	Not over-revving in the lower gears	
CARS3.24	environment you can avoid	<u> </u>	Making sure your tyres are correctly inflated	
SAFETY AND YOUR	wasting fuel by:	√	Having your vehicle properly serviced	
VEHICLE			Keeping an empty roof rack properly fitted Driving at higher speeds where possible	
MARK 3 ANSWERS			Driving at higher speeds where possible	
4580	Why do VRT tests include an		To make sure diesel and petrol engines emit the same fumes	
CARS3.25	exhaust emission test?	√	To help protect the environment against pollution	
			To discover which fuel supplier is used the most	
SAFETY AND YOUR VEHICLE			To recover the cost of expensive garage equipment	
MARK 1 ANSWER				
4581	You are testing the suspension of		Steering wheel not located centrally	
CARS3.32	your car. You notice that your		Tyres under-inflated	
0711100.02	vehicle keeps bouncing when you		Worn tyres	
SAFETY AND YOUR	press down on the front wing.	√	Worn shock absorbers	
VEHICLE	What does this mean?			
MARK 1 ANSWER				
4582	Which THREE of the following are	✓	A fitted empty roof rack	
CARS3.34	most likely to increase fuel		Using different brands of fuel	
CAFETY AND VOLID	consumption?	✓	Under-inflated tyres	
SAFETY AND YOUR VEHICLE			Using the wrong grade of fuel	
MARK 3 ANSWERS		√	Carrying unnecessary weight	
4583 CARS3.35	The filler cap on your diesel fuel tank is loose. This will:	√	Cause diesel to spill and make roads slippery for others road users	
		√	Waste fuel and money	
SAFETY AND YOUR VEHICLE			Increase the level of exhaust emissions	
			Improve your vehicle's fuel consumption	
MARK 2 ANSWERS				
4584	Care should be taken when		Clear	
CARS3.37	refueling with diesel because		Odourless	
SAFETY AND YOUR	when spilt it is:		Sticky	
VEHICLE		√	Slippery	
MARK 1 ANSWER				

4585	If you cannot see clearly behind		Look in the nearside mirror
CARS3.39	when reversing what should you		Open the door and look behind
SAFETY AND YOUR	do?		Open your window to look behind
VEHICLE			Ask someone to guide you
MARK 1 ANSWER			
4586	A properly serviced car will give:		You a refund on your road tax
CARS3.41	7 1 3		Lower insurance premiums
		✓	Cleaner exhaust emissions
SAFETY AND YOUR VEHICLE		✓	Better fuel economy
MARK 2 ANSWERS			
4587	When a roof rack is not in use it		It will affect your braking
CARS3.42	should be removed. Why?		It is illegal
CAFETY AND YOUR			It will affect the suspension
SAFETY AND YOUR VEHICLE		√	It will waste fuel
MARK 1 ANSWER			
4588	A roof rack that is fitted to your car		Make your car go faster
CARS3.43	will:		Improve the road handling
			Reduce fuel consumption
SAFETY AND YOUR /EHICLE		✓	Increase fuel consumption
MARK 1 ANSWER			
4589	To reduce the volume of cars on	✓	Walk or cycle on short journeys
CARS3.44	the roads you could:	✓	Share a car when possible
CAFETY AND VOLID		✓	Use public transport more often
SAFETY AND YOUR VEHICLE			Use a car with a smaller engine
MARK 3 ANSWERS			Travel by car at all times
4590 CARS3.48	For which TWO of these should you use hazard-warning lights?	✓	When your vehicle has broken down and is causing an obstruction
CAFETY AND VOLID			When warning oncoming traffic that you intend to stop
SAFETY AND YOUR /EHICLE			When your direction indicators are not working
MARK 2 ANSWERS			When you are double parked on a two-way road
VIAIN 2 ANSWERS		✓	When slowing down to warn other drivers behind of a hazard ahead
4591	If daytime visibility is poor but not		Rear fog lights
CARS3.49	seriously reduced you should		Front fog lights
	switch on:	✓	Dipped headlights
SAFETY AND YOUR VEHICLE			Headlights and fog lights
V LI IIOLL			

4592 CARS4.1	If your car is fitted with anti-lock brakes and you need to stop in an emergency. You should:		Apply the handbrake to reduce the stopping distance	
CARS4. I		\checkmark	Press the brake pedal rapidly and firmly until you have stopped	
SAFETY MARGINS	emergency. Tou should.		Keep pushing and releasing the foot brake quickly to preven	
MARK 1 ANSWER			skidding	
			Brake normally and avoid turning the steering wheel	
4593 CARS 4.2	Anti-lock brakes reduce the		Driving on good road surfaces	
CARS4.2	chances of a skid occurring particularly when:	_	Breaking during normal driving Breaking in an emergency	
SAFETY MARGINS	particularly when.		Driving down steep hills	
MARK 1 ANSWER			Driving down steep miles	
4594	Vehicles fitted with an anti-lock		Are not fitted with a handbrake	
CARS4.3	brake system:	✓	Can be steered while you are braking	
CVEELA VAVDOIVIC			Accelerate much faster	
SAFETY MARGINS			Are impossible to skid	
Mark 1 answer				
4595	Anti-lock brakes may not work as		Firm	
CARS4.4	effectively as you expect if the road	√	Loose	
SAFETY MARGINS	surface is:		Good	
MADIZ 2 ANICIA/EDC			Dry Wet	
MARK 2 ANSWERS			WCt	
4596	What is the MOSTcommon reason		Pedestrians	
CARS4.12	a car skids?	√	Driver error	
SAFETY MARGINS			Other vehicles	
MARK 1 ANSWER			Worn tyres	
4597	When braking hard in a straight	✓	Front wheels	
CARS4.13	line most of the weight of the		Right wheels	
SAFETY MARGINS	vehicle will shift onto the:		Left wheels	
			Rear wheels	
MARK 1 ANSWER				
4598 CARS4.15	You have driven your car through a flood. What is the first thing you		Switch on your windscreen wipers Stop and dry the brakes	
UAN34. 13	should do?		Stop and dry the brakes Stop and check the tyres	
SAFETY MARGINS	5Gaia 40.	√	Test your brakes	

4599 CARS4.17	You are turning left on a slippery road. The back of your vehicle slides to the right. You should:		Brake firmly and steer to the left Steer carefully to the left
			Brake firmly and not turn the steering wheel
SAFETY MARGINS		✓	Steer carefully to the right
MARK 1 ANSWER			
4600	Your vehicle does not have anti-		Gently use the accelerator
CARS4.18	lock brakes. If you are braking on a		Push harder on the brake pedal
	wet road and your vehicle begins		Quickly pull up the handbrake
SAFETY MARGINS	to skid. What is the FIRST thing you	✓	Release the footbrake fully
MARK 1 ANSWER	should do?		
4601	Clutch Coasting will :		Use more fuel
CARS4.19	-		Make steering easier
		✓	Reduce the driver's control
SAFETY MARGINS MARK 1 ANSWER			Improve the driver's control
4602	You are about to go down a steep		Select a low gear and avoid using the brakes
CARS4.23	hill. To control the speed of your		Select a high gear and use the brakes firmly
	car you should:		Select a high gear and use the brakes carefully
SAFETY MARGINS		✓	Select a low gear and use the brakes carefully
MARK 1 ANSWER			
4603	You are on a long downhill slope.		Apply the parking brake gently
CARS4.24	What should you do to help control		Grip the handbrake firmly
SAFETY MARGINS	the speed of your car?		Select neutral
MARK 1 ANSWER			Select a lower gear
4604	You wish to park facing DOWNHILL.	√	Turn the steering wheel towards the kerb
CARS4.26	Which TWO of the following should		Turn the steering wheel away from the kerb
	you do?		Park with two wheels on the kerb
SAFETY MARGINS			Park close to the bumper of another car
MARK 2 ANSWERS		✓	Put the handbrake on firmly
4605	When should you use front and		When it is raining and just in case the roads are slippery.
CARS4.31	rear fog lights?		When the road is unlit by street lamps or they are not
SAFETY MARGINS			working.
			When going through tunnels. During any time of the day or night to make sure that other
MARK 1 ANSWER			road users see me.
		<u> </u>	When visibility is considerably reduced because of fog.

4606	A correct seating position will		Rest your hand on the gear lever
CARS5.25	enable you to:	✓	Have a suitable grip on the steering wheel
HAZARD			Talk to all your passengers
AWARENESS		√	Have good visibility through the windows
MARK 3 ANSWERS		✓	Comfortably reach the pedals
WINTER STRUCTURE			Rest your head against the head restraint
4607	You want to reverse into a side		Carry on assuming it is clear
CARS6.6	road. You are not sure that the	✓	Get out and check
	area behind your car is clear. What		Check the mirrors only
VULNERABLE ROAD USERS	should you do?		Look through the rear window only
MARK 1 ANSWER			
4608	You are about to reverse into a side		Dovorso hoforo the nedestrian starts to cross
4006 CARS6.7	road and a pedestrian wishes to	<u>√</u>	Reverse before the pedestrian starts to cross Give way to the pedestrian
J. 11.00. 1	cross behind you. You should:		Wave to the pedestrian to cross
VULNERABLE ROAD	,		Wave to the pedestrian to stop
USERS			'
MARK 1 ANSWER			
4609	Who is especially in danger of not		Cyclists
CARS6.8	being seen as you reverse your car?		Car drivers
VIII NEDADI E DOAD			Motorcyclists
VULNERABLE ROAD USERS		√	Children
MARK 1 ANSWER			
4610	You intend to turn right into a side		Emerging from the side road
CARS6.9	road. Just before turning you		Following you closely
	should check for motorcyclists who		Overtaking on your left
VULNERABLE ROAD USERS	may be:	✓	Overtaking on your right
MARK 1 ANSWER			
	In which three places would		Where the kerb is reject
4611 CARS6.12	In which three places would parking cause an obstruction to	<u> </u>	Where the kerb is raised At or near a bus stop
UMNJU. IZ	other road users?	<u>√</u>	Where the kerb has been lowered for wheelchairs
VULNERABLE ROAD	55 5dd d50151	<u>,</u>	Near the brow of a hill
USERS			In a lay-by
MARK 3 ANSWERS			· · · · · · · · · · · · · · · · · · ·
4612	You are following a motorcyclist on		Stop and wave them across the road
CARS6.25	an uneven and bumpy road. You		Speed up to get past them quickly
VIII NEDADI E DOAD	should:		Expect them to wait for you to pass
VULNERABLE ROAD USERS		✓	Be careful they may misjudge your speed

VULNERABLE ROAD USERS MARK 1 ANSWER			affected by road surfaces Overtake immediately
MARK 1 ANSWER		✓	Allow extra room in case they swerve to avoid pot-holes
			Allow less room to ensure that you can be seen in their mirrors
	Which TWO should you allow extra		Road-sweeping vehicles
CARS6.33 VULNERABLE ROAD	room when overtaking?	<u> </u>	Motorcycles Tractors Bicycles
USERS MARK 2 ANSWERS			bicycles
4615	Why should you allow extra room		The rider may be traveling faster than normal
CARS6.34	when overtaking a motorcyclist on	√	The rider may be blown across in front of you
VULNERABLE ROAD USERS	a windy day?		The rider may stop suddenly The rider may turn off suddenly to get out of the wind
MARK 1 ANSWER			
4616	Which type of vehicle is MOST		Bowser
CARS6.35	affected by strong winds?	√	Motorcycle Car
VULNERABLE ROAD USERS			Tractor
MARK 1 ANSWER			
4617 CARS4 24	Why should you particularly look		They might not see you turn
CARS6.36	for motorcyclists and cyclists at any junction?	√	They may slow down to let you turn They are harder to see
VULNERABLE ROAD USERS	janetion.		They may want to turn into the side road
MARK 1 ANSWER			
4618	You are waiting to come out of a		Motorcycles have right of way
CARS6.37	side road. Why should you watch carefully for motorcycles?		Police patrols often use motorcycles Metercycles are small and bard to see
VULNERABLE ROAD USERS	carefully for motorcycles:		Motorcycles are small and hard to see Motorcycles are usually faster than cars
MARK 1 ANSWER			
4619 CARS6.43	Motorcyclists often look round over their right shoulder just		Looking around helps them balance as they turn Motorcycles do not have mirrors
U/11\JU.#J	before turning right. This is		They need to listen for following traffic
VULNERABLE ROAD USERS	because:	✓	They need to check for traffic in their blind area

4620	Which of the following are hazards	√	Passing very close to your car
CARS6.47	that motorcyclists present in		Riding with their headlamp on dipped beam
VULNERABLE ROAD	queues of traffic?		Riding in single file
USERS			Filtering between the lanes
MARK 3 ANSWERS			Cutting in just in front of you
4621	You are driving in slow-moving		Change down to first gear
CARS6.49	queues of traffic. Just before		Give a 'slowing down' arm signal
VULNERABLE ROAD	changing lane you should:		Sound the horn
USERS			Look for motorcyclists filtering through the traffic
MARK 1 ANSWER			
4622	You have a collision while your car		Call your insurance company
CARS6.59	is moving. What is the first		Call the emergency services
	important thing you must do?	√	Stop at the scene of the accident
VULNERABLE ROAD USERS			Stop only if there are injured people
MARK 1 ANSWER			
4623	If a friend wants to teach you how	√	Be over 25 and have held a full licence for at least 5 years
CARS6.62	to drive a car they must:		Be over 21 and have had a full license for at least three years.
VULNERABLE ROAD		-	Be over 18 and have fully comprehensive insurance Be over 18 and hold an advanced driver's certificate
USERS			be over 10 and floid an advanced driver 3 certificate
MARK 1 ANSWER			
4624	Your car hits a pedestrian at 60		Probably survive
CARS6.63	kph. The pedestrian will:		Certainly survive
		\checkmark	Probably be killed
VULNERABLE ROAD USERS			Certainly be killed
MARK 1 ANSWER			
4625 CADS((4	You are dazzled at night by the	√	Set your mirror to anti-dazzle
CARS6.64	lights of the vehicle behind you. You should:		Switch your rear lights on and off
VULNERABLE ROAD	rou siloulu.		Brake sharply to a stop Set your mirror to dazzle the other driver
USERS			Set your mirror to dazzie the other driver
MARK 1 ANSWER			
4626	The road is wet and slippery. Why		To avoid splashing pedestrians on the pavements
CARS7.1	might a motorcyclist steer round		To help judge the bend using the drain covers as marker
	drain covers on a bend?		points
OTHER TYPE OF			To avoid puncturing the tyres on the edge of the drain covers
VEHICLES		✓	To prevent the motorcycle sliding on the metal drain covers
MARK 1 ANSWER			

4627 CARS7.2	It is very windy. You are behind a		Keep close to the motorcyclist	
	motorcyclist who is overtaking a	<u>√</u>	Keep well back	
	high vehicle. What should you do?		Stay level with the motorcycle	
VEHICLES			Overtake the motorcyclist immediately	
MARK 1 ANSWER				
4628	It is very blustery and windy. You		Keep close as you pass	
CARS7.3	are about to overtake a	✓	Allow extra room	
OTHER TYPE OF	motorcyclist. You should:		Sound your horn	
VEHICLES			Overtake slowly	
MARK 1 ANSWER				
4629	You should avoid 'coasting' your		Flatten the battery	
CARS8.2	car because it could:		Increase tyre wear	
VEHICLE			Damage the suspension	
VEHICLE HANDLING		✓	Reduce steering control	
MARK 1 ANSWER				
4630	You are driving in the left-hand		Sound your horn	
CARS8.7	lane of a dual carriageway. Another		Continue as you are	
	car overtakes and pulls in front of	✓	Drop back	
VEHICLE HANDLING	you leaving you without enough		Move to the right-hand lane	
MARK 1 ANSWER	separation distance. You should:			
4631	Motorcyclists are more at risk to be		Are always faster than other drivers	
CARS8.11	injured from other road users		Are more likely to break down than other motorists	
	because they:		Are less experienced that other drivers	
VEHICLE HANDLING		✓	Are more difficult to see than other drivers	
MARK 1 ANSWER				
4632	To correct a rear-wheel skid you		Apply your handbrake	
CARS8.12	should:		Steer away from it	
VEHICLE		✓	Steer into it	
HANDLING			Not steer at all	
MARK 1 ANSWER				
4633	You are driving in very wet		Fading	
CARS8.13	weather. Your vehicle begins to		Weaving	
	slide. This affect is called:	√	Aquaplaning	
VEHICLE			Hosing	

4634	You have to make a journey in fog.		Top up the radiator with antifreeze
CARS8.14	What are the TWO most important	√	Check that your lights are working
VEHICLE	things you should do before you set out?	√	Check the battery Make sure that the windows are clean
HANDLING	Set out:		Make sure that the windows are clean Make sure that you have a warning triangle in the vehicle
MARK 2 ANSWERS			iviake sure that you have a warning thangle in the vehicle
4635	Front fog lights may be used ONLY	✓	Visibility is seriously reduced
CARS8.16	if:		An audible warning device is used
VELUCIE			They are not as bright as the headlights
VEHICLE HANDLING			They are fitted above the bumper
MARK 1 ANSWER			
4636	Front fog lights may be used ONLY		During 'lighting up' times only
CARS8.17	if:	√	When visibility is seriously reduced
			Between dusk and dawn
VEHICLE HANDLING			If they are not as bright as the headlights
MARK 1 ANSWER			
4/27	Front for Bull-toward 1000		The company fitted by the continue of the
4637 CARS8.18	Front fog lights may be used ONLY if:		They were fitted by the vehicle manufacturer
CAR30.10	II.		They are operated with rear fog lights Your headlights are not working
VEHICLE		√	Visibility is seriously reduced
HANDLING			1.0.0
MARK 1 ANSWER			
4638	Front fog lights may be used ONLY		Fitted by manufacturer
CARS8.19	if:		You wish to overtake in bad weather
VEHICLE		√	Visibility is seriously reduced
HANDLING			They prevent headlights glare on a wet road
MARK 1 ANSWER			
4639	Fog lights should be used ONLY		Driving after midnight
CARS8.20	when:	√	Visibility is seriously reduced
VEHICLE			Daylight is fading
VEHICLE HANDLING			In very light rain
MARK 1 ANSWER			
4640	Using front/rear fog lights in good		Increase your awareness
CARS8.21	visibility will:	√	Dazzle other drivers
	,		Improve your visibility
VEHICLE HANDLING			Flatten the battery

4641	You are driving on a clear dry night		Dazzle following drivers
CARS8.26	with your rear fog lights switched		Help your indicators to be seen more clearly
VEHICLE	on. This may:		Make other drivers think you are braking
HANDLING			Give a better view of the road ahead
MARK 2 ANSWERS			Reduce glare from the road surface
4642	Why is it dangerous to leave rear	✓	Following drivers can be dazzled
CARS8.27	fog lights on when they are not		Electrical systems could be overloaded
	needed?		The battery could fail
VEHICLE HANDLING			Direction indicators may not work properly
		✓	Brake lights are less clear
MARK 2 ANSWERS			
4643	You are driving in thick fog using		Increase your speed
CARS8.28	fog lights. When visibility improves		Keep them on
VEHICLE	you MUST:		Maintain your speed
HANDLING		<u>✓</u>	Switch them off
MARK 1 ANSWER			
4644	Front and rear fog lights MUST be:		Switched off in night-time fog
CARS8.29			Used outside built up areas only
			Connected to an audible warning signal
VEHICLE HANDLING		✓	Switched off if visibility is not seriously reduced
MARK 1 ANSWER			
4645	Which statement represents being		Both hands on the steering wheel at all times and only when
CARS8.38	in safe control of your vehicle?	~	change of gear or operation of controls is necessary
			One hand on the steering wheel and the other simply hangin
VEHICLE			out of the window to catch the breeze and look cool
HANDLING			One hand on the steering wheel and the other being used to
MARK 1 ANSWER			hold a mobile phone. One hand on the steering wheel and the other grasping the
			gear lever for the most part to facilitate instant gear changing
4646	You may remove your seat belt	✓	Reversing
CARS10.37	temporarily when carrying out a		Driving slowly
	manoeuvre that involves:		An emergency stop
RULES OF THE ROAD			A hill start
MARK 1 ANSWER			
4647	You must not reverse:	✓	For longer than necessary
CARS10.38			In a built-up area
DILLEG OF THE			Into a side road
RULES OF THE ROAD			For more than a car's length

4648	When you are NOT sure that it is		Use your horn	
CARS10.40	safe to reverse your vehicle you		Reverse slowly	
DI II ES OE THE	should:	√	Get out and check	
RULES OF THE ROAD			Rev your engine	
MARK 1 ANSWER				
4649	You are reversing your vehicle into		After you've entered the side road	
CARS10.41	a side road. When would the		Just before you actually begin to manoeuvre	
RULES OF THE ROAD	greatest hazard to passing traffic occur?	√	After you've completed the manoeuvre When the front of your vehicle swings out	
MARK 1 ANSWER				
4650	Your car has third party insurance.	✓	Damage to other vehicles	
CARS12.5	What does this cover?	✓	Damage to someone's property	
			Injury to yourself	
DOCUMENTS		✓	Injury to another person	
MARK 3 ANSWERS			Damage to your car by fire	
			Damage to your own car	
4651	A VRT certificate is normally valid		30,000 miles	
CARS12.6	for:		One year after the date it was issued	
			10,000 miles	
DOCUMENTS		✓	Two years after the date it was issued	
MARK 1 ANSWER				
4652	Which of the following should you		Ask drivers to switch off their engines	
CARS13.10	NOT do at the scene of an	√	Give them an alcoholic drink	
	accident?	√	Offer someone a cigarette to calm them down	
ACCIDENTS		-	Call the emergency services immediately	
MARK 2 ANSWERS			Warn other traffic by switching on your hazard warning light	
4653	For which TWO should you use	√	When you have broken down	
4033 CARS13.22	hazard-warning lights?	<u>√</u>	When you slow down quickly because of a hazard ahead	
	, , , , , , , ,		When you need to park on the pavement	
ACCIDENTS			When you wish to stop on double yellow lines	
MARK 2 ANSWERS				
4654	When should you switch on your	√	When you cannot avoid causing an obstruction	
CARS13.24	hazard warning lights?		When you are parked on double yellow lines	
ACCIDENTS			When you are towing a broken down vehicle	
			When you are driving slowly due to bad weather	
MARK 1 ANSWER				

4655	Your tyre bursts while you are	Co	ontinue on at a normal speed
CARS13.26	driving. Which TWO things should	✓ H	old the steering wheel firmly to keep control
	you do?	✓ Pu	ull up slowly at the side of the road
ACCIDENTS		Bı	ake as quickly as possible
MARK 2 ANSWERS		Pı	ull on the handbrake
4656	Which TWO things should you do	Lo	et the vehicle roll to a stop
CARS13.27	when a front tyre bursts?		rip the steering wheel firmly
CAN313.21	when a none tyre bursts:		old the steering wheel lightly
ACCIDENTS			op gradually at the side of the road
MARK 2 ANSWERS			op gradually at the side of the road oply the handbrake to stop the vehicle
CHANACHH 7 NUMINI			טאוז נווכ וומווטטומגב נט זנטף נווב יכוווכוב
4657	Any load that is carried on a roof	✓ Se	ecurely fastened when driving
CARS14.3	rack MUST be:		overed with plastic sheeting
			s light as possible
VEHICLE LOADING		Ca	arried only when strictly necessary
MARK 1 ANSWER			
4658	A heavy load on your roof rack will	M	ake the steering lighter
CARS14.4	MAINLY:	Re	educe the stopping distance
		In	nprove the road holding
VEHICLE LOADING		✓ Re	educe stability
MARK 1 ANSWER			
4659	What do child locks in a vehicle do?	St	op the rear seats from tipping forward
CARS14.5	Triat do dima fondir a vollido do:		op children from opening rear doors from the inside
			ock the rear windows in the up position
VEHICLE LOADING			ock the seat belt buckles in place
MARK 1 ANSWER			
aut i / u vo v v Lit			